





SFR Solo II

ACCERACETEK

Rentals, Arrive & Drive, & Support





Celebrating 30

SONOMA RACEWAY (800) 708-RACE

ENGLEWOOD, CO (800) 251-8917

SEBRINGINT'LRACEWAY JUPITER, FL (863) 655-7777 (866) 320-FAST

WWW.WINECOUNTRYMOTORSPORTS.COM



SIMPSON HYBRID S

FIA/SFI Rated

It's the only head and neck restraint that is FIA & SFI rated, plus it can be used with a 3-point belt!



GARMIN CATALYST DRIVING PERFORMANCE GARMIN **OPTIMIZER**

For drivers of all levels, this industryfirst "coach" mounts in your cockpit gathering performance data, giving real-time audible cues, and offering immediate session analysis to show you key areas for improvement.



CALL FOR YOUR SPECIAL SCCA CLUB DISCOUNT AND USE DISCOUNT CODE SFRSCCA23

SSIONALS · LARGEST COMBINED INVENTORY · ESTABLISHED 1992 **TOP QUALITY BRANDS · TRAINED SAFETY PROF**































911 what's your emergency? I need more Rennsport. Photo by Ashwin Viswesvaran

Cover: Action at the 2023 Rennsport event. See how you can be involved in the story about Membership has it's privileges. Photo by Peter Phung

FEATURES

- 6 Townhall Meeting
- **7** Confessions of a Cone Slayer
- 8 Membership Has Its Privileges
- 12 Drivers School 2024
- **16** The Tortoise and the Hare minus the Hare
- **18** Championship SFR Point Standings

41 2023 Elections

47 Solo II

IN EVERY ISSUE

4 Calendar

50 Race Car Rentals

51 The Garage: Classified Ads

The views expressed in The Wheel are those of the authors and do not necessarily reflect the position or policy of San Francisco Region or the SCCA.

SAN FRANCISCO REGION SCCA

REGION OFFICE MAILING ADDRESS

PO Box 308, Willows, CA 95988

LOCATION

5250 Hwy 162, Willows, CA 95988 530 934 4455 530 934 7275 fax office@sfrscca.org

The Wheel is the Official publication of the San Francisco region of the Sports Car Club of America located at 5250 Hwy 162, Willows, California 95988. It is published monthly by Wheel Publications, 6185 Riverbank Circle, Stockton, California 95219. Opinions expressed herein are those of the author and not necessarily those of the San Francisco Region, Wheel Publications, The Wheel, it's staff or advertisers. Material submitted to The Wheel that is slanderous, libelous, profane, pure inflammatory criticism offering no constructive alternatives, sexually explicit or material as directed by The Board, such as competitive series schedules, ads, etc. shall not be published.

Permission to reprint materials from The Wheel is hereby granted to all SCCA regional publications with the agreement that full credit be given to the author and The Wheel.

The Wheel • ISSN 0888-1103 • USPS 0625-160 • is published monthly for \$15 per year for the San Francisco Region of the Sports Car Club of America, 5250 Hwy 162, Willows, California 95988. Periodicals Postage paid at Willows, CA and at additional mailing offices.

BOARD OF DIRECTORS

TIM SULLIVAN Regional Executive Timbo0724@msn.com

LINDA ROGASKI Secretary Irogaski@hotmail.com

BLAKE TATUM Director wheel@sfrscca.org

JOE MONTANA Director joewmontana@gmail.com

BILL BOOTH Director bill@sfrscca.org

JOHN MACINTYRE Director macintyrej@aol.com

PETER PHUNG Director peterphung76@gmail.com



PUBLISHER: THE WHEEL PUBLICATIONS

Editor **BLAKE TATUM** wheel@sfrscca.org

Art Direction & Design **CHRIS BECKREST** www.BeckrestDesign.com

CONTRIBUTING WRITERS

- \bullet Blake Tatum \bullet Rob Krider \bullet Lynne Huntting
- Ryan Panlilio

CONTRIBUTING PHOTOGRAPHERS & ARTISTS

- Rob Krider Ray Linkus Peter Phung
- Randy Jones Ashwin Viswesvaran

POSTMASTER, Please send address changes to:

The Wheel P.O. Box 308 Willows, CA 95988

CALENDAR

FRESNO AUTOCROSS CHAPTER SCHEDULE

Event 12 & 13 - November 11-12

Note dates are tentative and subject to change. We are expecting to return to Famoso Dragstrip in the 2023. Dates are yet to be confirmed and may affect our Fairgrounds schedule.

Visit www.FresnoSCCA.com for an up-to-date calendar

Most Events held at Fresno Fairgrounds.

SAN FRANCISCO REGION'S AUTOCROSS CHAPTER SCHEDULE

Rounds 13 & 14 - November 4-5

Most events held at Crows Landing, unless

SCCA SACRAMENTO AUTOCROSS CHAPTER SCHEDULE

Events held at Thunderhill Raceway Park

RENO REGION SCCA SCHEDULE

All events are at Thunderhill Raceway Park 2 Mile West Course, Saturday *3 Mile East Course, Friday GO TO: www.renoscca.motorsportreg.com for additional information and register OR Contact: Andy Ross duetto_67@hotmail.com









www.rogerkrausracing.com

2896 Grove Way. Castro Valley, California 94546 Phone 1-510-582-5031 or 1-800-510-7223

50TH Anniversary 1972 - 2022

Servicing Race Tracks and Racers since 1972

2023

2023 SFR/SCCA RACE SCHEDULE AND PRO SUPPORT SCHEDULE


OCTOBER 26
TEST DAY (THILL) - THUNDERHILL RACEWAY
OCTOBER 27-29
REGIONAL 15,16,17 - THUNDERHILL RACEWAY

SFR 2023 ANNUAL AWARDS BANQUET

This year's Annual Awards Banquet will be held at Thunderhill Raceway Park as part of the activities for Regional Races 15 & 16 & 17. It will be Saturday night in the Clubhouse. You're all invited.

Some of our regional class championships will be going down to the wire, so you don't want to miss out on the thrill of it all. And for those whose battle will continue to Sunday, those trophies and accolades will be awarded Sunday.





2023 SCCA SFR Workers & Safety Race 13 & 14 Sonoma

Confessions of a Cone Slayer



Stop, in the Name of Love

This September was the fiftieth running of I consider myself the type of guy who properly knows his way around a wrench. My knuckles are scarred, I usually have some grease underneath my fingernails, and when I'm in the garage I

invent new words of profanity. I'm your basic shade tree mechanic. So, when it comes to routine vehicle maintenance, I do it all myself. I have no need for dealership technicians for my cars. Although I hold a high opinion of myself mechanically, my wife, whom I love, isn't as convinced that I know what I'm doing. She simply lacks faith.

Sure, I have priors for taking the family car apart and not putting it back together for days, weeks, or one time... three months. It is true that it costs thirty dollars and thirty minutes to get an oil change at Jiffy Lube, whereas I have spent an entire day and about a hundred bucks doing the same job. And yes, it is true I tracked oil in the kitchen, used my wife's Tupperware to catch the used oil, and destroyed my best pair of jeans in the process. Let's not get mired in the dirty details. The job got done. The reality is, I have to work under a lot tougher circumstances than the average man. You see, I have to maintain the vehicle that she drives. My wife is tough on transportation.



She pushes the limit on everything - the limit of the fuel range, the limit of wheels hitting curbs, and the limit of my sanity. The other night, I borrowed my wife's car and, you guessed it, the car was out of petrol. I headed to the nearest gas station and when I applied the brakes to stop for a red light I was surprised to see sparks coming out from the front wheel wells. I heard a terrible metal on metal noise and I wasn't stopping as rapidly as I thought I should. My wife literally had no brakes. She never bothered to tell me the car was making noises. How could she not notice the extended stopping distance? My poor kids were driven to school five days a week in that death trap. I carefully brought the car home with the front rotors glowing red. "Honey, were your brakes squealing recently?"

"They were a few weeks ago, but then it stopped."

"Really, why do you think that is?"

"I don't know."

"I'll tell you why, your brakes were squealing because your brake pads were low, they stopped squealing when you ran out of pads. Now you have a grinding noise."

"Oh yeah, I heard something like that, it was annoying so I just turned up the radio."

"Thank god for Taylor Swift to help you ignore real problems!"

My original plans for the following weekend were to sit on my couch and enjoy Formula 1 on TV. I wanted to watch other guys change tires on a car. But instead I was in the garage trying to fix the colossal damage my wife had caused to her car. As I got to work I ran across the normal annoying problems that occur while working on cars, like locating the correct tools I need in somewhere in my garage. As usual the 10 mm socket was missing.

Another problem in the garage is my dog, or my "little helper." He is

always there to "help" me as much as he can. He helps remind me that I need to throw his ball or give him belly rubs. And as Murphy's Law would have it, as soon as I drop a socket, the magnetic force directly under the center of the car pulls the socket to that very hard to reach spot. I ask my dog to help and crawl under the car and get the socket, but he only fetches rubber balls. He doesn't fetch sockets. I need to train this dog better.

After hours of throwing the dog's ball and the endless search for my 10 mm socket, I finally gave up and used a hammer and a 3/8 socket, which was close to a 10 mm, and got the brakes off of my wife's car. When I got the brakes apart, I couldn't believe how much damage there was. The brakes had gotten so hot they looked like she tried to enter the atmosphere with the car. She was going to need all new brake rotors, and due to some creative tool work on my part with the hammer, she was going to need new bolts too. Two and a half trips to the local auto parts store, (the half trip was when I forgot to bring the old rotors for a core charge) and

I got everything I needed to get my wife's car back into shape. I also got a new 10 mm socket. People describe cars as being able to stop on a dime. I don't know about that. Sure my wife's car stops, but it cost me a Saturday and three hundred bucks.

Rob Krider is a national champion racer and author of the novel Cadet

Membership Has Its Privileges



As a kid I dreamt of seeing these cars. Volunteers get to live out those dreams. Peter Phung photo

21 year old Blake Tatum enjoyed going to car races. I went to car races at Sears Point, Laguna Seca, and Long Beach, to name a few. I went with my father and with my friends. We never really could afford Grandstand seats and usually were stuck buying general admission tickets. General admission really means that generally you will see very little of the racing action. General admission means getting to the track extra early and staking claim to a small patch of real estate. You then spend the next several hours guarding your spot. Don't even think about going to the concession stand, let alone taking a break to use the rest room. Races at Long Beach were especially challenging. The track had tall fencing surrounding the entire circuit; and any place that was a possible viewing location was either covered with advertising banners or you were not allowing to stand there. Long Beach had tight security. If you were someplace the organizer did not want you to be, do not get comfortable. You would be instructed to vacate in no time. Long Beach often felt like it was a crime for the general admission spectator to see the cars go by. But because we

loved racing so much, we were willing to get by with limited viewing.

As I struggled to see the action I was often times jealous of the people standing on the corners waving the flags. I knew they could see the track without getting told to move on. I knew these people were so close to the action that they could feel the heat from the exhaust of the passing cars. I wanted one of those white jackets that said SCCA in the back of them. I wanted to watch the races without someone standing in front of me or crowding into the same spot where I wanted to be.

Being a member of the San Francisco Region of the SCCA offers you privileges that most other regions do not. We staff at least five pro events every year. If you are a fan of the IMSA Sports Car Series, we have a place for you. If Indy Cars are your thing, then consider yourself lucky. There is room for you there too. If you long to see Can Am cars, Trans AM, or the V8 powered F5000 cars, we staff six days of Rolex Reunion racing that transpires over Speedweek in Monterey. So not only is the action on the track extra cool, pulling into the local



Are you a Porsche Fan? Rennsport is nothing but Porsches. Staffed by SCCA Volunteers. Peter Phung photo





unobstructed sight lines. You can feel part of the action, because you are literally part of the action. When you sign up for one of our pro

 $\label{lem:condition} \textit{E Crew acknowledging the drivers at the end of a session.} \textit{ Ashwin Viswesvaran photo}$

Membership continues ____



Ever go down the Corkscrew? Ever go down the Corkscrew backwards?! This volunteer has!

events, you also get a guest pass for your spouse or for a friend. We feed you lunch; and everyday, all the volunteers meet up for a social that usually includes a dinner. Quite a deal, especially when you consider as a volunteer, you get the best seat in the house.

It is really easy to sign up for one of the events. First off, you need a Motorsportreg account. Once you log in, check the dashboard for events near you. Find an event that is organized by SCCA San Francisco Region. Click on the event and follow the prompts. It is that easy.

If you sign up soon enough for a Laguna event, you can also sign up for the hotel room that is subsidized by the region. The volunteers pay

\$100 per night and the balance is picked up by the region. This is a good deal in the Monterey Bay Area, especially during Speed Week. These rooms are in limited supply so it is important to sign up early.

I almost forgot the best part. At all of the Formula One races they have flaggers working the corners. Where do you think they get those flaggers? They come from the pool of experienced SCCA volunteers. Do not get me wrong. Flagging at Turn One in Las Vegas is not going to happen if you are not accredited. But once you prove yourself, flagging at the coolest racing events of the year is not out of the question. And there are other specialties available beside flagging at



One of those cool white jackets I wanted as a young man. Ashwin Viswesvaran photo



Delivering the lunches during the Indycar Weekend. Randy Jones photo

F1 events. Think Communicating, Intervention, Scrutineering, Pit/Grid/Paddock Marshal, and hospitality. Your SCCA Worker License is like what the E Ticket used to be at Disneyland.

Let me ask you, do you have a racing habit that is getting harder and harder to pay for? Would you like to get premium viewing and not have to pay to get in? Would you like to be part of the action? Would you like to bring a friend for free? Would you like to get fed and a hotel room subsidized? If you are a racing junkie, I cannot imagine any other answer other then YES to all of those questions. I guess my next question - is what are you waiting for?



This volunteer gets a clear view of the action. the view on the ground is what the general admission folks get. Randy Jones photo



Do you like the sound of 12 cylinder F1 engines? Hear them as a volunteer at the Rolex reunion. Earplugs optional. Ashwin Viswesvaran photo

Drivers School 2024



A proud group, the 2023 Graduating class. Ray Linkus photo

The San Francisco Region of the SCCA continues with the annual tradition of hosting driver's school at the beginning of the race season.

The name of the event is actually Competition Licensing School. The reason for that name is because when the student graduates from the school, the instructors are putting their reputation on the line by declaring they are ready to participate in a full-fledged road race with others cars on the track all fighting for position.

Competition Licensing School is a three-day event at Thunderhill Raceway Park. It is run by Jon Becker and a crew of very experienced race car drivers. There are only three run groups, and the student is very busy the entire weekend. A typical day starts out with a group briefing first thing in the morning. This is followed by 20-minute track sessions. When the session is over, the student meets with his/her instructors and discuss the learning points and items to improve upon. By the time the student is done with the on-track session, they are strapping themselves back into the race car and headed back out on the track to apply what they have learned. The only real down time a student has during the day is lunch, which is usually spent with the instructor doing drive arounds in street cars learning the racing line. Having a crew that can keep the car running is very important

at Driver's school. In order to graduate, students need to meet the minimum amount of track time.

How do I sign up for Driver's School?

First off the student needs to be a member of the SCCA. Next the student needs to go to the SCCA website and click on the link says "How to get a competition license." This will direct you to down load the novice permit. Included in completing the Novice Permit is the need to have a physical performed by a doctor. Getting these done has been harder to accomplish, so you might have to call around.

Once the Novice Permit is submitted, the student can create an account on Motorsportreg.com. Once you create the account, look for the link to San Francisco Region of the SCCA Competition Licensing School. Sign up and wait for the San Francisco Region office to reach out to you.

Items needed.

Driver's Gear

Must have SCCA approved driver's gear and head protection. This includes a one piece racing suit that meets FIA requirements. Those



Students practice side by side driving while on pace laps. They also practice rolling starts. Kevin O Connor photo



Learning the levels of adhesion is part of learning how to race. These drivers discover the off camber turn 3 at Thunderhill. Kevin O Connor photo

exact specs are available in the GCR, which is included in the cost of the Novice Permit.

You will need an approved racing helmet. Racing helmets are different from motorcycle helmets. Racing helmets have a SA Snell rating, while motorcycle helmets have a M rating. SA stands for special application, and they have a rating date. SA rated helmets expire ten years after the date of the SA rating. Current helmets have a 2020 date, and helmets with a 2015 date are still good. If you have a helmet that is dated 2010, it is no longer eligible for SCCA competition. SCCA has also mandated head and neck support systems. The most common is the HANS device, but there are others that are legal. The best thing to do

is ask other drivers who race a car similar to what you plan on using in Driver's school. Then do an Internet search for the product that fits your needs the best. What works in a Spec Miata may not work in a formula car, so do your research.

The drivers gear also includes Nomex gloves, Nomex balaclava, Nomex long underwear, Nomex socks, and approved racing shoes. Finally, buying a gear bag to keep all of your racing gear in is very helpful in keeping everything together for your race weekends.

Your racing gear will be inspected by a SCCA Tech official prior to your going on the track. The gear is also inspected every year to ensure



All novice drivers are required to have a fluorescent orange placard on the rear of their car. Kevin O Connor photo

Drivers continues



After an on track session the group is pulled into Impound. Tech Chief Stephanie Helberg explains what happens in impound. Kevin O Connor photo

everything is in good condition, and to ensure everything is up to date.

Racecar

Unlike other private racing schools, SCCA does not provide you with a car to drive. There are schools available where you show up and they take care of everything; and some of the schools even offer full accreditation towards a competition license. If this is an avenue that you would like to explore, a list of the schools are available on the SCCA website.

But if obtaining a competition license through the Novice Permit process (which is much cheaper) is the way you would like to go, then you will have to provide your own car. The car must be a full competition racer that falls into one of the SCCA classes (there are over 50 different classes.) The car must pass a safety inspection and must meet the GCR requirements for safety equipment. Things like current seat belts, GCR approved rolls cages, and fire suppression systems are all things with which the car must comply.

Cars are available through several avenues. You can build your own. You can buy one on the many different forums. You can even rent one. A lot of the drivers in the school rent cars. There is a list of organizations that rent cars in the WHEEL magazine, which is available on the SFRSCCA.org website.

What's next?

The student now has a Novice Permit, has had a physical, has the approved drivers gear, and has made arrangements for a car to drive.

The week leading up to the school you will get a test to take. The test covers the rules of the road and the meaning of the flags. The test also goes over passing and being passed. All of these things are important

to know prior to going on the track. Over the weekend, the instructors will go over the test with the student to make sure there is a firm grasp of the materials covered in the test.

The night before driving to the track, get a good night sleep. Go to bed early. Auto racing starts early in the morning and lasts all day. The student needs maxim energy. Also, the night before the school study the meaning of the flags. The flags are the means of communicating what is happening on the race track. Knowing what the flags mean is very important. Before turning out the lights, pray that it does not rain.

Arrive at the track early and ready to go. Make sure you and your crew go through registration. Make sure your car has passed technical inspection. Have a copy of the schedule, and know where you are to report, and know the time you are supposed to be there. SCCA runs a tight ship. The schedule is closely adhered to.

The next step is the most important. Have fun!



Jon Norman - Dan Marvin - Dennis Etcheverry www.alfapartscatalog.com

One-off Machine Work and Fabrication Services

- TIG welding aluminum / magnesium
- Aluminum / Magnesium casting repair
- Cylinder head repair and rebuild
- Monocoque / Tubular structures
- Suspension / Chassis repair / mods
- Exhaust header fabrication

Please Call 510-525-1164

Drivers School is one of those life changing events. I went through 38 years ago and still can remember it like it was yesterday. I can remember the night before, the morning I woke up, the minute I drove onto the race track. The instructors in your group will become mentors for life. You will remember them just like you remember the name of your kindergarten teacher. As you gain experience in your racing career, you will hear their voice in your helmet as you make passes, or

as you are getting passed. The weekend will fly by so quickly that it will take the brain the entire week afterwards to process the experience.

At the end of the weekend, everyone that graduates get his/her Novice Permit signed off. The student is now eligible to compete in SCCA regional events. After successfully demonstrating racing competence over three races, the Novice Permit holder is granted a SCCA Competition Racing License.



Red flag procedures are part of the training at driver's school. Kevin O Connor photo

The Tortoise and the Hare minus the Hare



Running across the track to start the tractor race. Randy Jones photo



The scrum to see you grabs the lead. Randy Jones photo



Porsche Tractor Race. Randy Jones photo

If you are a Porsche enthusiast, going to Rennsport is like a Christian's trip to the Holy Land. Rennsport features everything Porsche being driven in anger on a real race course. It is Porsche overload. These cars are the some of the best representatives of Porsche's speed and engineering. If your hero is Ferdinand Porsche, then going to

Rennsport is an event for which you just have to find time.

With such a storied history of high performance machines, seeing a race involving nothing but Porsches that hit a top speed of 15 mph has to send the brain into freeze mode.

How can that be? A Porsche that only goes 15 MPH? Are all the vehicles stuck in reverse? No, but a Porsche stuck in reverse would actually beat these machines. What I am talking about is the Allgaier-System Porsche and Hofherr Schrantz-System Porsche tractors. Designed by Ferdinand Porsche and licensed through Allgaier and Hofherr Schrantz, these tractors were manufactured in the early fifties. Over 125,000 examples were built and roughly 1,000 made it to the United States.

As of late they have become a collectors item. This year at Rennsport a half lap race was held with nothing but Porsche tractors. The start was conducted just like the running start for Le Mans, with the drivers running across the front straight to climb onto the 50 horse-powered diesel engine farm implement.

As the drivers started the rigs and crawled up to Turn One, the

spectators were treated with the various racing garb worn by the daring group of men. Some wore coveralls, some had full leathers, others wore short-sleeved shirts. Whatever the attire, none of it complied with FIA safety standards. As the twenty-two pilots made their takeoff, it resembled the start of the bumper car ride at the Santa Cruz Boardwalk - a bunch of cars all converging in one large scrum to see who would emerge out in the front. For those that still had the PTO engaged or had a tractor that did not feature an overdrive, the going was slow. In fact even the leaders pace could be timed with an hour glass. But this was not a race about speed, it was about camaraderie. Because in the amount of time it took to compete a half a lap, a person could ride alongside his competitor and carrying on a conversation on anything from the design philosophy behind the 356 Porsche to why Porsche insists on placing their motors in the rear. Sometimes it is not about speed sometimes, it's about bonding.



As you can see Cowboy Hats are optional. Ashwin Viswesvaran photo



The fog you see is the lingering marine layer, it iis not tire smoke. Randy Jones photo

Championship SFR Point Standings 2023 ____

Group 1 _____

Championship Standings of F4 SFR Point Standings 2023

Printed:: 9/3/2023 4:31:34 PM

F4 SFR Point Standings 2023

2023

| _ | | | | | | | #1 | #2 | <u>#3</u> | #4 | <u>#5</u> | #6 | <u>#7</u> | _#8_ |
|---|-----|-----|-------------------|-------|------|-----|----|----|-----------|----|-----------|----|-----------|------|
| | Pos | No. | Name | Total | Diff | Gap | Ra | Ra | Ra | Ra | GP | Ra | Ra | Ra |
| | 1 | 33 | Dmitry Pistoliako | 117 | 0 | 0 | х | х | 25 | 25 | 25 | 21 | 21 | NS |
| | 2 | 177 | James Lawley | 103 | 14 | 14 | 21 | 18 | 21 | NF | 18 | 25 | х | х |
| | 3 | 1 | Preston Lambert | 38 | 79 | 65 | х | х | х | х | 21 | 17 | х | х |

Event Legend

| #1 | 2/25/2023 | SFR Championship Series 1-2 | #5 | 6/3/2023 | SFR Championship Series Regionals 7-8 |
|----|-----------|-----------------------------|----|----------|---|
| #2 | 2/26/2023 | SFR Championship Series 1-2 | #6 | 6/4/2023 | SFR Championship Series Regionals 7-8 |
| #3 | 4/15/2023 | SFR Championship Series 5-6 | #7 | 9/2/2023 | SFR Championship Series Regionals 13-14 |
| #4 | 4/16/2023 | SFR Championship Series 5-6 | #8 | 9/3/2023 | SFR Championship Series Regionals 13-14 |

Printed:: 9/3/2023 4:31:34 PM

#1 #2 #2 #4 #5 #6 #7

Championship Standings of FASFR Point Standings

FA SFR Point Standings

2023

| | | | | | | #1 | #2 | #3 | #4 | #0 | #10 | #/ |
|-----|-----|----------------|-------|------|-----|----|----|----|----|----|-----|----|
| Pos | No. | Name | Total | Diff | Gap | Ra | GP | Ra | Ra | Ra | Ra | Ra |
| 1 | 38 | Jim Mali | 100 | 0 | 0 | х | х | х | 25 | 25 | 25 | 25 |
| 2 | 117 | Julian Kift | 63 | 37 | 37 | х | 21 | 21 | х | х | 21 | NF |
| 3 | 0 | Edd Ozard | 50 | 50 | 13 | х | 25 | 25 | х | х | х | х |
| 4 | 6 | Alex Dodd | 36 | 64 | 14 | х | 18 | 18 | х | х | х | х |
| 5 | 9 | Joe Briggs | 25 | 75 | 11 | 25 | х | х | х | х | х | х |
| 6 | 19 | Graham Rankin | 21 | 79 | 4 | х | х | х | х | х | NF | 21 |
| 7 | 31 | Dave Zurlinden | 0 | 100 | 21 | х | х | х | NF | NS | х | х |
| 8 | 35 | Greg Labadie | 0 | 100 | 0 | NS | х | х | х | х | х | х |

Event Legend

| #1 | 5/7/2023 | SFR Western Shootout | #5 | 7/30/2023 | SFR Championship Series Regionals 11-12 |
|----|-----------|---|----|-----------|---|
| #2 | 6/3/2023 | SFR Championship Series Regionals 7-8 | #6 | 9/2/2023 | SFR Championship Series Regionals 13-14 |
| #3 | 6/4/2023 | SFR Championship Series Regionals 7-8 | #7 | 9/3/2023 | SFR Championship Series Regionals 13-14 |
| #4 | 7/29/2023 | SFR Championship Series Regionals 11-12 | | | |

Championship Standings of FA2 SFR Point Standings

Printed:: 9/3/2023 4:31:34 PM

FA2 SFR Point Standings

2023

| _ | | | | | | | #1 | #2 | #3 | #4 | #5 | #6 | #7 | #8 | #9 | #10 |
|---|-----|-----|-----------------|-------|------|-----|-----|----|----|----|----|----|----|----|----|-----|
| | Pos | No. | Name | Total | Diff | Gap | Ra | Ra | Ra | Ra | Ra | Ra | GP | Ra | Ra | Ra |
| | 1 | 2 | Nicole Havrda | 189 | 0 | 0 | 21 | NF | 25 | 25 | 25 | 25 | 25 | 25 | NS | 18 |
| | 2 | 37 | Jav Henry Horak | 109 | 80 | 80 | l x | x | х | x | NF | 21 | 21 | 21 | 25 | 21 |

Event Legend

| #1 | 2/25/2023 | SFR Championship Series 1-2 | #6 | 4/16/2023 | SFR Championship Series 5-6 |
|----|-----------|-----------------------------|-----|-----------|---|
| #2 | 2/26/2023 | SFR Championship Series 1-2 | #7 | 6/3/2023 | SFR Championship Series Regionals 7-8 |
| #3 | 3/18/2023 | SFR Championship Series 3-4 | #8 | 6/4/2023 | SFR Championship Series Regionals 7-8 |
| #4 | 3/19/2023 | SFR Championship Series 3-4 | #9 | 9/2/2023 | SFR Championship Series Regionals 13-14 |
| #5 | 4/15/2023 | SFR Championship Series 5-6 | #10 | 9/3/2023 | SFR Championship Series Regionals 13-14 |

Championship Standings of FA3 SFR Point Standings 2023

FA3 SFR Point Standings 2023

2023

| | | | | | | #1 | #2 | #3 | #4 | #5 | #6 | #7 | #8 | #9 | #10 | |
|-----|-----|----------------|-------|------|-----|----|----|----|----|----|----|----|----|----|-----|--|
| Pos | No. | Name | Total | Diff | Gap | Ra | |
| 1 | 9 | Joe Briggs | 250 | 0 | 0 | 25 | 25 | 25 | 25 | 25 | 25 | 25 | 25 | 25 | 25 | |
| 2 | 42 | Gregory Perrin | 81 | 169 | 169 | х | х | х | х | х | х | 18 | 21 | 21 | 21 | |
| 3 | 33 | Nevin Spieker | 60 | 190 | 21 | х | х | х | х | 21 | NS | 21 | 18 | х | х | |
| 4 | 0 | Edd Ozard | 21 | 229 | 39 | 21 | NS | х | х | х | х | NF | NS | х | х | |

Event Legend

| #1 | 2/25/2023 | SFR Championship Series 1-2 | #6 | 4/16/2023 | SFR Championship Series 5-6 |
|----|-----------|-----------------------------|-----|-----------|---|
| #2 | 2/26/2023 | SFR Championship Series 1-2 | #7 | 7/29/2023 | SFR Championship Series Regionals 11-12 |
| #3 | 3/18/2023 | SFR Championship Series 3-4 | #8 | 7/30/2023 | SFR Championship Series Regionals 11-12 |
| #4 | 3/18/2023 | SFR Championship Series 3-4 | #9 | 9/2/2023 | SFR Championship Series Regionals 13-14 |
| #5 | 4/15/2023 | SFR Championship Series 5-6 | #10 | 9/3/2023 | SFR Championship Series Regionals 13-14 |

Printed:: 9/3/2023 4:31:34 PM

Printed:: 9/3/2023 4:31:34 PM

Championship Standings of FM SFR Point Standings 2023

FM SFR Point Standings 2023

2023

| | | | | | #1 | #2 | #3 | #4 | #5 | #6 | #7 | #8 | #9 | <u>#10</u> |
|-----|--|--|--|---|---|---|---|---|---|--|--|---|---|---|
| No. | Name | Total | Diff | Gap | Ra | Ra | Ra | Ra | GP | Ra | Ra | Ra | Ra | Ra |
| 29 | Christian Okpysh | 128 | 0 | 0 | x | х | 25 | 21 | х | х | 21 | 18 | 25 | 18 |
| 75 | C.J. Ray | 126 | 2 | 2 | х | х | 18 | 16 | 18 | 25 | 14 | 17 | 18 | NF |
| 63 | Lars Jensen | 125 | 3 | 1 | х | х | 17 | 17 | 15 | 15 | 16 | 16 | 16 | 13 |
| 77 | Derry O'Donovan | 116 | 12 | 9 | х | х | 16 | 15 | 17 | 21 | 17 | 14 | NS | 16 |
| 67 | Bill Weaver | 100 | 28 | 16 | х | х | х | х | 25 | NF | 25 | 25 | NF | 25 |
| 7 | Woody Yerxa | 97 | 31 | 3 | х | х | 15 | 18 | 16 | 18 | х | х | 15 | 15 |
| 28 | Stew Tabak | 94 | 34 | 3 | х | х | х | х | 14 | 16 | 15 | 15 | 17 | 17 |
| 175 | Ben Booker | 7 5 | 53 | 19 | 25 | 25 | х | х | 12 | 13 | х | х | х | х |
| 17 | John Ertel | 28 | 100 | 47 | х | х | х | х | х | х | х | х | 14 | 14 |
| 91 | Ritchie Hollingsworth | 27 | 101 | 1 | х | х | х | х | 13 | 14 | х | х | х | х |
| 12 | Marcus Brodie | 26 | 102 | 1 | х | х | х | х | х | х | 13 | 13 | х | х |
| | 29 75 63 77 67 7 28 175 17 | 29 Christian Okpysh 75 C.J. Ray 63 Lars Jensen 77 Derry O'Donovan 67 Bill Weaver 7 Woody Yerxa 28 Stew Tabak 175 Ben Booker 17 John Ertel 91 Ritchie Hollingsworth | 29 Christian Okpysh 128 75 C.J. Ray 126 63 Lars Jensen 125 77 Deny O'Donovan 116 67 Bill Weaver 100 7 Woody Yerxa 97 28 Stew Tabak 94 175 Ben Booker 75 17 John Ertel 28 91 Ritchie Hollingsworth 27 | 29 Christian Okpysh 128 0 75 C.J. Ray 126 2 63 Lars Jensen 125 3 77 Deny O'Donovan 116 12 67 Bill Weaver 100 28 7 Woody Yerxa 97 31 28 Stew Tabak 94 34 175 Ben Booker 75 53 17 John Ertel 28 100 91 Ritchie Hollingsworth 27 101 | 29 Christian Okpysh 128 0 0 75 C.J. Ray 126 2 2 63 Lars Jensen 125 3 1 77 Derry O'Donovan 116 12 9 67 Bill Weaver 100 28 16 7 Woody Yerxa 97 31 3 28 Stew Tabak 94 34 3 175 Ben Booker 75 53 19 17 John Ertel 28 100 47 91 Ritchie Hollingsworth 27 101 1 | No. Name Total Diff Gap Ra 29 Christian Okpysh 128 0 0 x 75 C.J. Ray 126 2 2 x 63 Lars Jensen 125 3 1 x 77 Deny O'Donovan 116 12 9 x 67 Bill Weaver 100 28 16 x 7 Woody Yexa 97 31 3 x 28 Stew Tabak 94 34 3 x 175 Ben Booker 75 53 19 25 17 John Ertel 28 100 47 x 91 Ritchie Hollingsworth 27 101 1 x | No. Name Total Diff Gap Ra Ra Ra 29 Christian Okpysh 128 0 0 x x 75 C.J. Ray 126 2 2 x x 63 Lars Jensen 125 3 1 x x 77 Deny O'Donovan 116 12 9 x x 67 Bill Weaver 100 28 16 x x 7 Woody Yerxa 97 31 3 x x 28 Stew Tabak 94 34 3 x x 175 Ben Booker 75 53 19 25 25 17 John Ertel 28 100 47 x x 91 Ritchie Hollingsworth 27 101 1 x x | No. Name Total Diff Gap Ra Ra Ra Ra Ra Ra Ra Pa Ra Ra | No. Name Total Diff Gap Ra Ra | No. Name Total Diff Gap Ra Ra Ra Ra Ra GP 29 Christian Okpysh 128 0 0 x x 25 21 x 75 C.J. Ray 126 2 2 x x 18 16 18 63 Lars Jensen 125 3 1 x x 17 15 15 77 Derry O'Donovan 116 12 9 x x 16 15 17 67 Bill Weaver 100 28 16 x x x x 25 7 Woody Yerxa 97 31 3 x <th>No. Name Total Diff Gap Ra Ra Ra GaP Ra Ra Ra GaP Ra CaP Ra CaP Ra CaP Ra CaP Ra Ra CaP Ra Ra</th> <th>No. Name Total Diff Gap Ra Ra</th> <th>No. Name Total Diff Gap Ra Ra</th> <th>No. Name Total Diff Gap Ra Ra</th> | No. Name Total Diff Gap Ra Ra Ra GaP Ra Ra Ra GaP Ra CaP Ra CaP Ra CaP Ra CaP Ra Ra CaP Ra Ra | No. Name Total Diff Gap Ra Ra | No. Name Total Diff Gap Ra Ra | No. Name Total Diff Gap Ra Ra |

Event Legend

| #1 | 2/25/2023 | SFR Championship Series 1-2 | #6 | 6/4/2023 | SFR Championship Series Regionals 7-8 |
|----|-----------|---------------------------------------|-----|-----------|---|
| #2 | 2/26/2023 | SFR Championship Series 1-2 | #7 | 7/29/2023 | SFR Championship Series Regionals 11-12 |
| #5 | 6/3/2023 | SFR Championship Series Regionals 7-8 | #10 | 9/3/2023 | SFR Championship Series Regionals 13-14 |

Printed:: 9/3/2023 4:31:34 PM

 ${\it Championship Standings of FX\,SFR\ Point\ Standings}$

FX SFR Point Standings

| | | | | | | #1 | #2 | #3 | #4 | #5 | #6 | <u>#7</u> | #8 | #9 | <i>#</i> 10 | #11 |
|-----|-----|------------------|-------|------|-----|----|----|----|----|----|----|-----------|----|----|-------------|-----|
| Pos | No. | Name | Total | Diff | Gap | Ra | Ra | Ra | Ra | Ra | GP | Ra | Ra | Ra | Ra | Ra |
| 1 | 27 | Tao Takaoka | 196 | 0 | 0 | NS | NS | 25 | 25 | х | 25 | 25 | 25 | 21 | 25 | 25 |
| 2 | 46 | Frank Russell | 46 | 150 | 150 | х | x | х | х | х | х | х | 21 | 25 | NF | NS |
| 3 | 20 | John Ertel | 25 | 171 | 21 | x | x | х | х | 25 | х | х | х | х | х | х |
| 4 | 51 | G Scott Vreeland | 0 | 196 | 25 | х | x | NS | NS | х | х | х | х | х | х | х |

Championship SFR Point Standings 2023 -

| | | Event Legend | | | |
|----|-----------|---------------------------------------|-----|-----------|---|
| #1 | 3/18/2023 | SFR Championship Series 3-4 | #7 | 6/4/2023 | SFR Championship Series Regionals 7-8 |
| #2 | 3/19/2023 | SFR Championship Series 3-4 | #8 | 7/29/2023 | SFR Championship Series Regionals 11-12 |
| #3 | 4/15/2023 | SFR Championship Series 5-6 | #9 | 7/30/2023 | SFR Championship Series Regionals 11-12 |
| #4 | 4/15/2023 | SFR Championship Series 5-6 | #10 | 9/2/2023 | SFR Championship Series Regionals 13-14 |
| #5 | 5/7/2023 | SFR Western Shootout | #11 | 9/3/2023 | SFR Championship Series Regionals 13-14 |
| HG | 6/2/2023 | SED Championship Sorios Pagionals 7.8 | | | |

Group 2-

Championship Standings of ASR SFR Point Standings 2023

Printed:: 9/3/2023 4:50:07 PM

ASR SFR Point Standings 2023

2023

| | | | | | | | #1 | #2 | #3 | #4 | #5 | #16 |
|---|-----|-----|----------------|-------|------|-----|----|----|----|----|----|-----|
| | Pos | No. | Name | Total | Diff | Gap | Ra | Ra | Ra | Ra | Ra | Ra |
| - | 1 | 27 | Gary Guethlein | 81 | 0 | 0 | 21 | NS | 25 | NS | 17 | 18 |
| | 2 | 23 | Jim Devenport | 75 | 6 | 6 | 25 | NS | NF | 25 | 25 | NF |
| | 3 | 61 | Dave House | 43 | 38 | 32 | х | х | х | х | 18 | 25 |

Event Legend

| #1 | 3/18/2023 | SFR Championship Series 3-4 | #4 | 4/16/2023 | SFR Championship Series 5-6 |
|----|-----------|-----------------------------|----|-----------|---|
| #2 | 3/19/2023 | SFR Championship Series 3-4 | #5 | 7/29/2023 | SFR Championship Series Regionals 11-12 |
| #3 | 4/15/2023 | SFR Championship Series 5-6 | #6 | 7/30/2023 | SFR Championship Series Regionals 11-12 |

Championship Standings of EM1 SFR Point Standings 2023 Printe

Printed:: 9/3/2023 4:50:07 PM

EM1 SFR Point Standings 2023

2023

| | | | | | | #1 | #12 | #0 | *** | #0 | #0 | #/ | #10 |
|-----|-----|-------------|-------|------|-----|----|-----|----|-----|----|----|----|-----|
| Pos | No. | Name | Total | Diff | Gap | Ra | Ra | Ra | Ra | Ra | Ra | Ra | Ra |
| 1 | 1 | Jerry Kroll | 175 | 0 | 0 | 25 | 25 | 25 | 25 | 25 | 25 | 25 | NS |

Event Legend

| #1 | 2/25/2023 | SFR Championship Series 1-2 | #5 | 4/15/2023 | SFR Championship Series 5-6 |
|----|-----------|-----------------------------|------------|-----------|---|
| #2 | 2/26/2023 | SFR Championship Series 1-2 | #6 | 4/16/2023 | SFR Championship Series 5-6 |
| #3 | 3/18/2023 | SFR Championship Series 3-4 | # 7 | 7/29/2023 | SFR Championship Series 11-12 |
| #4 | 3/19/2023 | SFR Championship Series 3-4 | #8 | 7/30/2023 | SFR Championship Series Regionals 11-12 |

Championship Standings of FE2 SFR Point Standings Printed:: 9/3/2023 4:50:07 PM

FE2 SFR Point Standings

| | | | | | | #1 | #2 | # <u>3</u> | #4 | #O | #10 | <u>#/</u> |
|-----|-------------|---------------|-------|------|-----|----|----|------------|----|----|-----|-----------|
| Pos | s No. | Name | Total | Diff | Gap | Ra | Ra | Ra | Ra | Ra | Ra | Ra |
| | 1 64 | Noah Hambayi | 71 | 0 | 0 | х | x | NS | 25 | 21 | 25 | NF |
| : | 2 45 | Tom Burt | 39 | 32 | 32 | 21 | NS | 18 | х | х | х | х |
| ; | 3 99 | Caleb Shrader | 25 | 46 | 14 | х | x | 25 | х | х | х | х |
| • | 4 22 | John Yeatman | 17 | 54 | 8 | х | x | 17 | х | х | х | х |

Event Legend

| #1 | 4/15/2023 | SFR Championship Series 5-6 | #5 | 7/30/2023 | SFR Championship Series Regionals 11-12 |
|----|-----------|---|----|-----------|---|
| #2 | 4/16/2023 | SFR Championship Series 5-6 | #6 | 9/2/2023 | SFR Championship Series Regionals 13-14 |
| #3 | 5/7/2023 | SFR Western Shootout | #7 | 9/3/2023 | SFR Championship Series Regionals 13-14 |
| #4 | 7/29/2023 | SER Championship Series Regionals 11-12 | | | |

Championship Standings of P1 SFR Point Standings 2023

Printed:: 9/3/2023 4:50:07 PM

P1 SFR Point Standings 2023

2023

| | | | | | | #1 | #2 | #3 | #4 | #5 | #6 | #7 | #8 | #9 | #10 | #11 | #12 | #13 |
|-----|-----|------------------|-------|------|-----|----|----|----|----|----|----|----|----|----|-----|-----|-----|-----|
| Pos | No. | Name | Total | Diff | Gap | Ra | GP | Ra | Ra | Ra | Ra | Ra |
| 1 | 49 | Chris Vian | 293 | 0 | 0 | 21 | 25 | 21 | 25 | 25 | 25 | 21 | 25 | 25 | 17 | 17 | 21 | 25 |
| 2 | 08 | John Manfroy | 79 | 214 | 214 | х | х | х | х | х | х | NF | х | х | 18 | 18 | 25 | 18 |
| 3 | 15 | Stewart Wells | 71 | 222 | 8 | х | х | х | х | х | х | х | х | x | 16 | 16 | 18 | 21 |
| 4 | 52 | Joe Viso | 67 | 226 | 4 | 25 | NS | х | х | х | х | х | х | х | 21 | 21 | х | х |
| 5 | 26 | Chip Romer | 50 | 243 | 17 | х | х | х | х | х | х | NS | х | х | 25 | 25 | х | х |
| 6 | 23 | Jim Devenport | 25 | 268 | 25 | х | х | х | х | х | х | 25 | х | х | х | х | х | х |
| 7 | 55 | Jeffrey Lederman | 25 | 268 | 0 | х | х | 25 | NS | х | х | х | х | х | х | х | х | х |
| 8 | 16 | John Shine | 15 | 278 | 10 | х | х | х | х | х | х | х | х | x | 15 | NS | х | х |
| | | | | | | | | | | | | | | | | | | |

Event Legend

| #1 | 2/25/2023 | SFR Championship Series 1-2 | #8 | 6/3/2023 | SFR Championship Series Regionals 7-8 |
|----|-----------|-----------------------------|-----|-----------|---|
| #2 | 2/26/2023 | SFR Championship Series 1-2 | #9 | 6/2/2023 | SFR Championship Series Regionals 7-8 |
| #3 | 3/18/2023 | SFR Championship Series 3-4 | #10 | 7/28/2023 | SFR Championship Series Regionals 11-12 |
| #4 | 3/19/2023 | SFR Championship Series 3-4 | #11 | 7/30/2023 | SFR Championship Series Regionals 11-12 |
| #5 | 4/15/2023 | SFR Championship Series 5-6 | #12 | 9/2/2023 | SFR Championship Series Regionals 13-14 |
| #6 | 4/16/2023 | SFR Championship Series 5-6 | #13 | 9/3/2023 | SFR Championship Series Regionals 13-14 |
| #7 | 5/7/2023 | SFR Western Shootout | | | |

Championship Standings of P2 SFR Point Standings

Printed:: 9/3/2023 4:50:07 PM

P2 SFR Point Standings

| | | | | | | #1 | #2 | #3 | #4 | #5 | #6 | #7 | #8 | #9 | #10 | #11 |
|-----|-----|-------------------------|-------|------|-----|----|----|----|----|----|----|----|----|----|-----|-----|
| Pos | No. | Name | Total | Diff | Gap | Ra | Ra | Ra | Ra | Ra | GP | Ra | Ra | Ra | Ra | Ra |
| 1 | 60 | Troy Tinsley | 171 | 0 | 0 | NF | NS | 25 | 21 | x | 25 | 25 | 18 | 21 | 18 | 18 |
| 2 | 13 | Kevin Mitz | 121 | 50 | 50 | х | х | х | х | 21 | х | х | 25 | 25 | 25 | 25 |
| 3 | 06 | Stewart Wells | 46 | 125 | 75 | х | х | 21 | 25 | NS | х | х | х | х | х | х |
| 4 | 22 | John MacIntyre | 43 | 128 | 3 | NF | 25 | х | х | 18 | х | х | х | х | х | х |
| 5 | 44 | Eric O'Brien | 42 | 129 | 1 | х | х | х | х | х | х | х | х | х | 21 | 21 |
| 6 | 88 | Dana Smith | 33 | 138 | 9 | х | х | х | х | х | х | х | х | х | 16 | 17 |
| 7 | 3 | Eddy Chan | 33 | 138 | 0 | х | х | х | х | х | х | х | х | х | 17 | 16 |
| 8 | 8 | Tim Day Jr | 25 | 146 | 8 | х | х | х | х | 25 | х | х | х | х | х | х |
| 9 | 6 | Fernando Fabian Okonski | 21 | 150 | 4 | х | х | х | х | NS | х | х | 21 | NS | х | х |

Championship SFR Point Standings 2023 ___

| | | Event Legend | | | |
|----|-----------|---------------------------------------|-----|-----------|---|
| #1 | 3/18/2023 | SFR Championship Series 3-4 | #7 | 6/4/2023 | SFR Championship Series Regionals 7-8 |
| #2 | 3/19/2023 | SFR Championship Series 3-4 | #8 | 7/29/2023 | SFR Championship Series Regionals 11-12 |
| #3 | 4/15/2023 | SFR Championship Series 5-6 | #9 | 7/30/2023 | SFR Championship Series Regionals 11-12 |
| #4 | 4/16/2023 | SFR Championship Series 5-6 | #10 | 9/2/2023 | SFR Championship Series Regionals 13-14 |
| #5 | 5/7/2023 | SFR Western Shootout | #11 | 9/3/2023 | SFR Championship Series Regionals 13-14 |
| #6 | 6/3/2023 | SER Championship Series Regionals 7-8 | | | |

Group 3 _____

Championship Standings of AS SFR Point Standings 2023

Printed:: 9/3/2023 5:20:19 PM

AS SFR Point Standings 2023

2023

| | | | | | | #1 | #2 | #3 | #4 | #5 | #6 | #7 | #8 | #9 | #10 | <u>#11</u> |
|-----|-----|------------------|------------|------|-----|----|----|----|----|----|----|----|----|----|-----|------------|
| Pos | No. | Name | Total | Diff | Gap | Ra | Ra | Ra | Ra | Ra | GP | Ra | Ra | Ra | Ra | Ra |
| 1 | 11 | Roger Eagleton | 185 | 0 | 0 | 25 | NS | 18 | 21 | 25 | 21 | 25 | х | х | 25 | 25 |
| 2 | 30 | Matt Lituchy | 116 | 69 | 69 | NS | NS | 21 | 18 | х | 18 | 17 | х | х | 21 | 21 |
| 3 | 10 | Michael Lowe | 7 5 | 110 | 41 | NF | NS | х | х | 18 | NS | 18 | 21 | 18 | х | х |
| 4 | 39 | Ken Pedersen | 50 | 135 | 25 | × | х | 25 | 25 | NS | х | х | х | х | х | х |
| 5 | 87 | Adam Enticknap | 50 | 135 | 0 | х | х | х | х | х | х | х | 25 | 25 | х | х |
| 6 | 99 | Brian Lock | 46 | 139 | 4 | 21 | 25 | х | х | х | х | х | х | х | х | х |
| 7 | 33 | Amir Haleem | 39 | 146 | 7 | 18 | 21 | х | х | х | х | х | х | х | х | х |
| 8 | 16 | Michael Thompson | 35 | 150 | 4 | 17 | 18 | х | х | х | х | х | х | х | х | х |
| 9 | 47 | Mikhail Butenko | 21 | 164 | 14 | x | х | х | х | 21 | х | х | х | х | х | х |
| 10 | 56 | Matthew Insley | 21 | 164 | 0 | х | х | х | х | х | х | х | х | 21 | х | х |
| 11 | 31 | Lynne Griffiths | 0 | 185 | 21 | × | х | х | х | NS | х | х | х | х | х | х |

| | | Event Legend | | | |
|----|-----------|---------------------------------------|-----|-----------|---|
| #1 | 2/25/2023 | SFR Championship Series 1-2 | #7 | 6/4/2023 | SFR Championship Series Regionals 7-8 |
| #2 | 2/26/2023 | SFR Championship Series 1-2 | #8 | 7/29/2023 | SFR Championship Series Regionals 11-12 |
| #3 | 4/15/2023 | SFR Championship Series 5-6 | #9 | 7/30/2023 | SFR Championship Series Regionals 11-12 |
| #4 | 4/16/2023 | SFR Championship Series 5-6 | #10 | 9/2/2023 | SFR Championship Series Regionals 13-14 |
| #5 | 5/7/2023 | SFR Western Shootout | #11 | 9/3/2023 | SFR Championship Series Regionals 13-14 |
| #6 | 6/3/2023 | SFR Championship Series Regionals 7-8 | | | |

Championship Standings of EP SFR Point Standings 2023

Printed:: 9/3/2023 5:20:19 PM

EP SFR Point Standings 2023

| | | | | | | #1 | #2 | #3 | #4 | #O | #6 | #/ | #8 | #9 |
|-----|-----|-----------------------|-------|------|-----|----|----|----|----|----|----|----|----|----|
| Pos | No. | Name | Total | Diff | Gap | Ra |
| 1 | 81 | Terrance Underwood Jr | 50 | 0 | 0 | 25 | 25 | х | x | х | х | х | х | х |
| 2 | 34 | Frank Russel | 50 | 0 | 0 | х | х | 25 | 25 | х | х | х | х | х |
| 3 | 12 | Joe Carr | 50 | 0 | 0 | х | х | х | х | NS | х | х | 25 | 25 |
| 4 | 5 | Richard Apodaca | 50 | 0 | 0 | х | х | х | х | х | 25 | 25 | х | х |
| 5 | 37 | Sean Lovett | 25 | 25 | 25 | х | х | х | х | 25 | х | х | х | х |
| 6 | 19 | Albert Correia | 21 | 29 | 4 | х | х | х | х | 21 | х | х | х | х |
| 7 | 40 | Kurt Frietzsche | 0 | 50 | 21 | х | х | х | х | NS | х | х | х | х |
| 8 | 4 | Glen McCready | 0 | 50 | 0 | х | х | х | х | NS | х | х | х | х |
| | | | | | | | | | | | | | | |

Event Legend

| #1 | 2/25/2023 | SFR Championship Series 1-2 | #6 | 7/29/2023 | SFR Championship Series Regionals 11-12 |
|----|-----------|-----------------------------|----|-----------|---|
| #2 | 2/26/2023 | SFR Championship Series 1-2 | #7 | 7/30/2023 | SFR Championship Series Regionals 11-12 |
| #3 | 4/15/2023 | SFR Championship Series 5-6 | #8 | 9/2/2023 | SFR Championship Series Regionals 13-14 |
| #4 | 4/16/2023 | SFR Championship Series 5-6 | #9 | 9/3/2023 | SFR Championship Series Regionals 13-14 |
| #5 | 5/7/2023 | SFR Western Shootout | | | |

#2

Championship Standings of GT1 SFR Point Standings 2023 Printed:: 9/3/2023 5:20:19 PM

GT1 SFR Point Standings 2023

2023

| _ | | | | | | | #1 | #2 |
|---|-----|-----|-------------|-------|------|-----|----|----|
| | Pos | No. | Name | Total | Diff | Gap | Ra | Ra |
| _ | 1 | 121 | Enzo Marino | 50 | 0 | 0 | 25 | 25 |

Event Legend

#1 9/2/2023 SFR Championship Series Regionals 13-14

9/3/2023 SFR Championship Series Regionals 13-14

Championship Standings of GT2 SFR Point Standings 2023 Printed:: 9/3/2023 5:20:19 PM

GT2 SFR Point Standings 2023

2023

| | | | | | | #1 | #2 | #3 | #4 | <u>#5</u> | #6 | #7 | #8 | #9 | #10 | #11 | #12 | <u>#13</u> |
|-----|-----|--------------------|-------|------|-----|----|----|----|----|-----------|----|----|----|----|-----|-----|-----|------------|
| Pos | No. | Name | Total | Diff | Gap | Ra | Ra | Ra | Ra | Ra | Ra | Ra | GP | Ra | Ra | Ra | Ra | Ra |
| 1 | 48 | Skip Rebozzi | 113 | 0 | 0 | x | х | х | х | х | х | х | 25 | NS | 21 | 25 | 21 | 21 |
| 2 | 16 | Scott Howard | 79 | 34 | 34 | х | х | х | х | х | х | NS | х | 25 | 18 | SNC | 18 | 18 |
| 3 | 17 | Timothy Lynn | 50 | 63 | 29 | х | х | х | х | х | х | х | х | х | х | х | 25 | 25 |
| 4 | 155 | Danny Malfatti | 42 | 71 | 8 | 25 | NS | х | х | х | х | NS | х | х | х | х | 17 | NS |
| 5 | 71 | lgor Lyustin | 41 | 72 | 1 | х | х | х | х | 25 | NS | х | х | х | 16 | SNC | х | х |
| 6 | 79 | Tony Colicchio | 25 | 88 | 16 | х | х | х | х | х | х | 25 | х | х | х | х | х | х |
| 7 | 80 | Tristan Littlehale | 21 | 92 | 4 | х | х | х | х | х | х | 21 | х | х | х | х | х | х |
| 8 | 07 | Sean Wheeler | 18 | 95 | 3 | х | х | х | х | х | х | 18 | х | х | х | х | х | х |
| 9 | 19 | Mark Kibort | 17 | 96 | 1 | х | х | х | х | х | х | х | х | х | 17 | SNC | х | х |
| 10 | 42 | Justin Sprugasci | 15 | 98 | 2 | х | х | х | х | х | х | х | х | х | 15 | NF | х | х |
| 11 | 66 | Michael Fine | 0 | 113 | 15 | х | х | NF | NS | х | х | х | х | х | х | х | х | х |
| 12 | 41 | Bryan MacMillan | 0 | 113 | 0 | х | х | х | х | х | х | NF | х | х | х | х | х | х |
| | | | | | | | | | | | | | | | | | | |

Event Legend

| #1 | 2/25/2023 | SFR Championship Series 1-2 | #8 | 6/3/2023 | SFR Championship Series Regionals 7-8 |
|------------|-----------|-----------------------------|-----|-----------|---|
| #2 | 2/26/2023 | SFR Championship Series 1-2 | #9 | 6/2/2023 | SFR Championship Series Regionals 7-8 |
| #3 | 3/18/2023 | SFR Championship Series 3-4 | #10 | 7/29/2023 | SFR Championship Series Regionals 11-12 |
| #4 | 3/19/2023 | SFR Championship Series 3-4 | #11 | 7/30/2023 | SFR Championship Series Regionals 11-12 |
| #5 | 4/15/2023 | SFR Championship Series 5-6 | #12 | 9/2/2023 | SFR Championship Series Regionals 13-14 |
| #6 | 4/16/2023 | SFR Championship Series 5-6 | #13 | 9/3/2023 | SFR Championship Series Regionals 13-14 |
| # 7 | 5/7/2023 | SFR Western Shootout | | | |

Championship Standings of GT3 SFR Point Standings Printed:: 9/3/2023 5:20:19 PM

GT3 SFR Point Standings

| | | | | | | #1 | #2 | #3 | #4 | <i>#</i> 5 |
|-----|-----|-----------|-------|------|-----|----|----|----|----|------------|
| Pos | No. | Name | Total | Diff | Gap | Ra | Ra | Ra | Ra | Ra |
| 1 | 32 | Dan Payne | 46 | 0 | 0 | × | x | х | 25 | 21 |

| 2 | 94 | Taz Harvey | 0 | 46 | 46 | NS NS x x x |
|---|----|------------|---|----|----|-------------|
| 3 | 52 | Guy Laidig | 0 | 46 | 0 | x x)NS x x |

Event Legend

| #1 | 4/15/2023 | SFR Championship Series 5-6 | #4 | 9/2/2023 | SFR Championship Series Regionals 13-14 |
|----|-----------|-----------------------------|----|----------|---|
| #2 | 4/16/2023 | SFR Championship Series 5-6 | #5 | 9/3/2023 | SFR Championship Series Regionals 13-14 |
| #3 | 5/7/2023 | SFR Western Shootout | | | |

Championship Standings of GTX SFR Point Standings 2023

Printed:: 9/3/2023 5:20:19 PM

GTX SFR Point Standings 2023

2023

| | | | | | | #1 | #2 | #3 | #4 | #5 | #6 | <i>#</i> 7 | #8 | #9 | #10 | #11 | <i>#</i> 12 | #13 |
|-----|-----|------------------|-------|------|-----|----|----|----|----|----|----|------------|----|----|-----|-----|-------------|-----|
| Pos | No. | Name | Total | Diff | Gap | Ra | Ra | Ra | Ra | Ra | Ra | Ra |
| 1 | 22 | Casey McLoed | 146 | 0 | 0 | 25 | 25 | 25 | 25 | х | х | 25 | х | х | х | х | 21 | NF |
| 2 | 88 | Joe Montana | 71 | 75 | 75 | х | х | 21 | NS | 25 | NS | × | х | х | х | х | 25 | NS |
| 3 | 43 | Ehsan Farkhondeh | 50 | 96 | 21 | х | х | х | х | х | х | х | х | х | 25 | 25 | х | х |
| 4 | 112 | Enzo Marino | 0 | 146 | 50 | х | х | х | х | х | х | х | NF | NS | х | х | х | х |

Event Legend

| #1 | 2/25/2023 | SFR Championship Series 1-2 | #8 | 6/3/2023 | SFR Championship Series Regionals 7-8 |
|----|-----------|-----------------------------|-----|-----------|---|
| #2 | 2/26/2023 | SFR Championship Series 1-2 | #9 | 6/2/2023 | SFR Championship Series Regionals 7-8 |
| #3 | 3/18/2023 | SFR Championship Series 3-4 | #10 | 7/29/2023 | SFR Championship Series Regionals 11-12 |
| #4 | 3/19/2023 | SFR Championship Series 3-4 | #11 | 7/30/2023 | SFR Championship Series Regionals 11-12 |
| #5 | 4/15/2023 | SFR Championship Series 5-6 | #12 | 9/2/2023 | SFR Championship Series Regionals 13-14 |
| #6 | 4/16/2023 | SFR Championship Series 5-6 | #13 | 9/3/2023 | SFR Championship Series Regionals 13-14 |
| #7 | 5/7/2023 | SFR Western Shootout | | | |

Championship Standings of ITE SFR Point Standings 2023

Printed:: 9/3/2023 5:20:19 PM

ITE SFR Point Standings 2023

| | | | | | | #1 | #2 | #3 | #4 | #5 | #6 | #7 | #8 | #9 | #10 | #11 | #12 |
|-----|-----|------------------|-------------|------|-----|----|----|----|----|----|----|----|----|----|-----|-----|-----|
| Pos | No. | Name | Total | Diff | Gap | Ra | Ra | Ra | Ra | Ra | Ra | GP | Ra | Ra | Ra | Ra | Ra |
| 1 | 18 | Jonathan Greco | 27 5 | 0 | 0 | 25 | 25 | 25 | 25 | 25 | 25 | 25 | 25 | х | 25 | 25 | 25 |
| 2 | 68 | Lenny Celiberti | 222 | 53 | 53 | 21 | 21 | 17 | 21 | 21 | 21 | 15 | 21 | 17 | 16 | 15 | 16 |
| 3 | 51 | Charles Dehoney | 94 | 181 | 128 | 18 | NS | х | х | 18 | 18 | х | х | х | х | 25 | 15 |
| 4 | 50 | Mike LaBouff | 79 | 196 | 15 | x | х | х | х | х | х | х | х | 16 | 21 | 21 | 21 |
| 5 | 56 | lan McCloghrie | 75 | 200 | 4 | × | х | х | х | х | х | х | х | 21 | 18 | 18 | 18 |
| 6 | 82 | Bob Murillo | 56 | 219 | 19 | x | х | 21 | NS | х | х | 17 | NS | 18 | NS | х | х |
| 7 | 103 | Tom Hummel | 52 | 223 | 4 | х | 18 | 16 | 18 | х | х | х | х | х | х | х | х |
| 8 | 55 | Anthony Bonino | 52 | 223 | 0 | x | х | х | х | х | х | 18 | NS | х | х | 17 | 17 |
| 9 | 81 | Behram Soonawala | 34 | 241 | 18 | x | х | 18 | NS | х | х | 16 | NS | х | х | х | х |
| 10 | 18 | Gustavo Greco | 25 | 250 | 9 | х | х | х | х | х | х | х | х | 25 | NS | х | х |
| 11 | 49 | Kristofer Olson | 21 | 254 | 4 | x | х | х | х | х | х | 21 | NS | х | х | х | х |
| 12 | 49 | Willy Tagliavini | 17 | 258 | 4 | х | х | х | х | х | х | х | х | х | 17 | х | х |
| 13 | 144 | Jim Bassett | 16 | 259 | 1 | х | х | х | х | х | х | х | х | х | х | 16 | NS |

| 14 | 50 | Christopher LaBouff | 0 | 275 | 16 | х | х | х | х | х | х | х | х | NF | NS | х | х | |
|----|----|---------------------|---|-----|----|---|---|---|---|---|---|---|---|----|----|---|---|--|
| 15 | 61 | Ryan Carl | 0 | 275 | 0 | х | х | х | х | х | х | х | х | NF | NS | х | x | |

| Event | Legend |
|-------|--------|
| | |

| #1 | 2/25/2023 | SFR Championship Series 1-2 | #7 | 6/3/2023 | SFR Championship Series Regionals 7-8 |
|----|-----------|-----------------------------|-----|-----------|---|
| #2 | 2/26/2023 | SFR Championship Series 1-2 | #8 | 6/4/2023 | SFR Championship Series Regionals 7-8 |
| #3 | 3/18/2023 | SFR Championship Series 3-4 | #9 | 7/29/2023 | SFR Championship Series Regionals 11-12 |
| #4 | 3/19/2023 | SFR Championship Series 3-4 | #10 | 7/30/2023 | SFR Championship Series Regionals 11-12 |
| #5 | 4/15/2023 | SFR Championship Series 5-6 | #11 | 9/2/2023 | SFR Championship Series Regionals 13-14 |
| #6 | 4/16/2023 | SFR Championship Series 5-6 | #12 | 9/3/2023 | SFR Championship Series Regionals 13-14 |

Championship Standings of MC SFR Point Standings 2023

Printed:: 9/3/2023 5:20:19 PM MC SFR Point Standings 2023

2023

| | | | | | | #1 | #2 | #3 | #4 | #O | #16 |
|-----|--------------|-----------------|-------|------|-----|----|----|----|----|----|-----|
| Pos | s No. | Name | Total | Diff | Gap | Ra | Ra | Ra | Ra | Ra | Ra |
| • | 1 65 | Craig MacDonald | 71 | 0 | 0 | 21 | NS | х | х | 25 | 25 |
| 2 | 2 123 | Bill Pryor | 42 | 29 | 29 | х | х | 17 | 25 | х | х |
| ; | 3 2 | Danyl Seefeldt | 42 | 29 | 0 | x | х | х | х | 21 | 21 |
| - | 4 76 | Gary Ludlum | 39 | 32 | 3 | х | х | 21 | 18 | х | х |
| | 5 76 | Robert Luster | 25 | 46 | 14 | 25 | NS | х | х | х | х |
| (| 6 9 | Fred Lind | 25 | 46 | 0 | х | х | 25 | NS | х | х |
| | 7 36 | Richard Pryor | 21 | 50 | 4 | х | х | NF | 21 | NF | NS |
| 8 | 8 56 | Matthew Insley | 18 | 53 | 3 | х | х | 18 | х | х | х |
| 9 | 9 23 | Joe Montana | 16 | 55 | 2 | х | х | 16 | NS | х | х |
| | | | | | | | | | | | |

Event Legend

| #1 | 3/18/2023 | SFR Championship Series 3-4 | #4 7/30 | 0/2023 | SFR Championship Series Regionals 11-12 |
|----|-----------|---|---------|--------|---|
| #2 | 3/19/2023 | SFR Championship Series 3-4 | #5 9/2 | 2/2023 | SFR Championship Series Regionals 13-14 |
| #3 | 7/29/2023 | SFR Championship Series Regionals 11-12 | #6 9/3 | 3/2023 | SFR Championship Series Regionals 13-14 |

Championship Standings of SP SFR Point Standings 2023 Printed:: 9/3/2023 5:20:19 PM

SP SFR Point Standings 2023

2023

| | | | | | | #1 | #2 | #10 | #4 |
|-----|-----|----------------|-------|------|-----|----|----|-----|-----|
| Pos | No. | Name | Total | Diff | Gap | Ra | Ra | Ra | Ra |
| 1 | 23 | Tommy McCarthy | 25 | 0 | 0 | 25 | NS | х | х |
| 2 | 179 | Jeffrey Kaiser | 0 | 25 | 25 | x | х | NF | PNS |

Event Legend

| #1 | 3/18/2023 | SFR Championship Series 3-4 | #3 | 7/29/2023 | SFR Championship Series Regionals 11-12 |
|----|-----------|-----------------------------|----|-----------|---|
| #2 | 3/19/2023 | SFR Championship Series 3-4 | #4 | 7/30/2023 | SFR Championship Series Regionals 11-12 |

Championship Standings of T1 SFR Point Standings 2023 Printed:: 9/3/2023 5:20:19 PM

T1 SFR Point Standings 2023

| | | | | | | #1 | #2 | <u>#3</u> | #4 | #5 | #6 | <u>#7</u> | #8 | _#9_ |
|-----|-----|------------------|-------|------|-----|----|----|-----------|----|----|----|-----------|----|------|
| Pos | No. | Name | Total | Diff | Gap | Ra | Ra | Ra | Ra | Ra | Ra | Ra | Ra | Ra |
| 1 | 79 | Clark Nunes | 200 | 0 | 0 | 25 | 25 | 25 | 25 | NS | 25 | 25 | 25 | 25 |
| 2 | 15 | Igor Gandzjuk | 84 | 116 | 116 | х | х | х | х | 21 | 21 | NS | 21 | 21 |
| 3 | 77 | Wilson Powell | 60 | 140 | 24 | х | х | 21 | 21 | х | х | х | 18 | NS |
| 4 | 8 | Don Van Nortwick | 43 | 157 | 17 | х | х | х | х | 25 | 18 | NS | х | х |
| 5 | 58 | Timothy Sullivan | 0 | 200 | 43 | х | х | х | х | х | х | х | NS | NS |
| | | | | | | | | | | | | | | |

Event Legend

| #1 | 2/25/2023 | SFR Championship Series 1-2 | #6 | 7/29/2023 | SFR Championship Series Regionals 11-12 |
|----|-----------|-----------------------------|----|-----------|---|
| #2 | 2/26/2023 | SFR Championship Series 1-2 | #7 | 7/30/2023 | SFR Championship Series Regionals 11-12 |
| #3 | 4/15/2023 | SFR Championship Series 5-6 | #8 | 9/2/2023 | SFR Championship Series Regionals 13-14 |
| #4 | 4/16/2023 | SFR Championship Series 5-6 | #9 | 9/3/2023 | SFR Championship Series Regionals 13-14 |
| #5 | 5/7/2023 | SFR Western Shootout | | | |

Printed:: 9/3/2023 5:20:19 PM

Championship Standings of T2 SFR Point Standings 2023

T2 SFR Point Standings 2023

2023

| | | | | | | #1 | #2 | #3 | #4 | <u>#5</u> |
|-----|-----|-----------------|-------|------|-----|----|----|----|----|-----------|
| Pos | No. | Name | Total | Diff | Gap | Ra | Ra | Ra | Ra | Ra |
| 1 | 117 | Michael Cheney | 71 | 0 | 0 | х | 25 | 25 | 21 | NS |
| 2 | 54 | Van Hunter | 50 | 21 | 21 | х | х | х | 25 | 25 |
| 3 | 11 | Roger Eagleton | 25 | 46 | 25 | 25 | х | х | х | х |
| 4 | 47 | Mikhail Butenko | 21 | 50 | 4 | 21 | х | х | х | х |
| 5 | 39 | Ken Pedersen | 0 | 71 | 21 | NS | х | х | х | х |
| 6 | 10 | Michael Lowe | 0 | 71 | 0 | NS | х | х | х | х |

Event Legend

| #1 | 5/7/2023 | SFR Western Shootout | #4 | 7/29/2023 | SFR Championship Series Regionals 11-12 |
|----|----------|---------------------------------------|----|-----------|---|
| #2 | 6/3/2023 | SFR Championship Series Regionals 7-8 | #5 | 7/30/2023 | SFR Championship Series Regionals 11-12 |
| #3 | 6/4/2023 | SFR Championship Series Regionals 7-8 | | | |

Championship Standings of T3 SFR Point Standings 2023

T3 SFR Point Standings 2023

Printed:: 9/3/2023 5:20:19 PM

| | | | | | | #1 | #2 | #3 | #4 | #5 | #6 | #7 | #8 | #9 | #10 | #11 |
|-----|-----|-----------------|-------|------|-----|----|----|----|----|----|----|----|----|----|-----|-----|
| Pos | No. | Name | Total | Diff | Gap | Ra | Ra |
| 1 | 37 | Sean Lovett | 200 | 0 | 0 | 25 | 25 | 25 | 25 | 25 | 25 | 25 | х | х | х | 25 |
| 2 | 45 | Marc Freire | 34 | 166 | 166 | х | х | х | х | х | х | х | 16 | 18 | х | х |
| 3 | 12 | Scott Critchley | 25 | 175 | 9 | х | х | х | х | х | х | х | 25 | NS | х | х |
| 4 | 79 | Clark Nunes | 25 | 175 | 0 | х | х | х | х | х | х | х | х | х | 25 | х |
| 5 | 112 | Matt Reed | 25 | 175 | 0 | х | х | х | х | х | х | х | х | 25 | х | х |
| 6 | 15 | lgor Gandzjuk | 21 | 179 | 4 | х | х | х | х | х | х | х | х | х | 21 | х |

| 7 | 21 | RyderLiu | 18 | 182 | 3 | х | х | х | х | x | х | х | 18 | NF | х | х |
|----|----|------------------|----|-----|----|----|----|---|---|----|----|---|----|----|----|----|
| 8 | 77 | Wilson Powell | 18 | 182 | 0 | х | х | х | х | х | х | х | х | х | 18 | х |
| 9 | 31 | Lynne Griffiths | 17 | 183 | 1 | х | х | х | х | x | х | х | 17 | NS | х | NS |
| 10 | 96 | Christian Strain | 0 | 200 | 17 | х | х | х | х | พร | NS | х | х | х | х | х |
| 11 | 19 | Kris Foster | 0 | 200 | 0 | NF | NS | х | х | х | х | х | х | х | х | х |
| 12 | 58 | Timothy Sullivan | 0 | 200 | 0 | х | х | х | х | x | х | х | х | х | NS | х |

Event Legend

| #1 | 2/25/2023 | SFR Championship Series 1-2 | #7 5/7/ | /2023 | SFR Western Shootout |
|----|-----------|-----------------------------|----------|-------|---|
| #2 | 2/26/2023 | SFR Championship Series 1-2 | #8 7/29/ | /2023 | SFR Championship Series Regionals 11-12 |
| #3 | 3/18/2023 | SFR Championship Series 3-4 | #9 7/30/ | /2023 | SFR Championship Series Regionals 11-12 |
| #4 | 3/19/2023 | SFR Championship Series 3-4 | #10 9/2/ | /2023 | SFR Championship Series Regionals 13-14 |
| #5 | 4/15/2023 | SFR Championship Series 5-6 | #11 9/3/ | /2023 | SFR Championship Series Regionals 13-14 |
| #6 | 4/16/2023 | SFR Championship Series 5-6 | | | |

Group 4-

Championship Standings of CF SFR Point Standings 2023

Printed:: 9/7/2023 12:05:06 PM

#2

CF SFR Point Standings 2023

2023

| | | | | | | #1 #2 |
|-----|-----|-------------------|-------|------|-----|-------|
| Pos | No. | Name | Total | Diff | Gap | Ra Ra |
| 1 | 2 | Tom Duncan | 25 | 0 | 0 | 25 NS |
| 2 | 94 | Michael T. Malone | 18 | 7 | 7 | 18 NS |
| 3 | 66 | Max Minshull | 0 | 25 | 18 | xNS |
| 4 | 81 | Daniel Wise | 0 | 25 | 0 | NS |
| 5 | 79 | Jim Lynn | 0 | 25 | 0 | NSNS |

Event Legend

#1 6/3/2023 SFR Championship Series Regionals 7-8

6/4/2023 SFR Championship Series Regionals 7-8

Championship Standings of FC SFR Point Standings 2023 Printed:: 9/7/2023 12:05:06 PM

FC SFR Point Standings 2023

2023

| | | | | | | #1 | #2 | #3 | #4 | #5 | #6 | #7 | #8 | #9_ |
|-----|-----|------------------------|-------|------|-----|----|----|----|----|----|----|----|----|-----|
| Pos | No. | Name | Total | Diff | Gap | Ra | Ra | Ra | GP | Ra | Ra | Ra | Ra | Ra |
| 1 | 80 | Jeffrey Pietz | 111 | 0 | 0 | NF | 18 | 18 | 25 | 25 | 13 | 12 | х | х |
| 2 | 88 | Lyn Greenhill | 107 | 4 | 4 | 25 | 21 | 17 | х | х | 14 | 14 | 16 | NF |
| 3 | 68 | Paul Rodler | 67 | 44 | 40 | 21 | 25 | х | 21 | NS | х | х | х | х |
| 4 | 15 | James Hakewill | 60 | 51 | 7 | х | х | х | х | х | 21 | 21 | NF | 18 |
| 5 | 7 | Daniel Swanbeck | 51 | 60 | 9 | х | х | 21 | х | х | 12 | 18 | х | х |
| 6 | 4 | William Kincaid | 35 | 76 | 16 | х | х | х | х | х | 18 | 17 | х | х |
| 7 | 81 | Henry Kenneth Rozeboom | 28 | 83 | 7 | х | х | х | х | х | х | х | 13 | 15 |

Event Legend

| #1 | 4/15/2023 | SFR Championship Series 5-6 | #6 | 7/29/2023 | SFR Championship Series Regionals 11-12 |
|----|-----------|---------------------------------------|-----------|-----------|---|
| #2 | 4/16/2023 | SFR Championship Series 5-6 | #7 | 7/30/2023 | SFR Championship Series Regionals 11-12 |
| #3 | 5/7/2023 | SFR Western Shootout | #8 | 9/2/2023 | SFR Championship Series Regionals 13-14 |
| #4 | 6/3/2023 | SFR Championship Series Regionals 7-8 | #9 | 9/3/2023 | SFR Championship Series Regionals 13-14 |
| #5 | 6/4/2023 | SFR Championship Series Regionals 7-8 | | | |

Championship Standings of FF SFR Point Standings 2023

FF SFR Point Standings 2023

2023

| | | | | | | #1 | #2 | #3 | #4 | #5 | #6 | #7 | #8 | #9 |
|-----|-----|------------------|-------|------|-----|----|----|----|----|----|----|----|----|----|
| Pos | No. | Name | Total | Diff | Gap | Ra |
| 1 | 11 | Denny Renfrow | 188 | 0 | 0 | 25 | NS | 21 | 25 | 25 | 21 | 25 | 21 | 25 |
| 2 | 50 | David Jalen | 147 | 41 | 41 | 21 | NS | 17 | 21 | 21 | 15 | 18 | 17 | 17 |
| 3 | 54 | Charles Hom | 117 | 71 | 30 | х | х | 25 | х | х | 25 | 21 | 25 | 21 |
| 4 | 12 | Michael Bemstein | 84 | 104 | 33 | х | х | 16 | 18 | NF | 17 | 17 | 16 | х |
| 5 | 48 | Steve Meyer | 18 | 170 | 66 | х | х | 18 | х | х | х | х | х | х |
| 6 | 33 | Richard Hybels | 16 | 172 | 2 | х | х | NS | х | х | 16 | NS | х | х |

Event Legend

| #1 | 3/18/2023 | SFR Championship Series 3-4 | #6 | 7/29/2023 | SFR Championship Series Regionals 11-12 |
|----|-----------|---------------------------------------|----|-----------|---|
| #2 | 3/19/2023 | SFR Championship Series 3-4 | #7 | 7/30/2023 | SFR Championship Series Regionals 11-12 |
| #3 | 5/7/2023 | SFR Western Shootout | #8 | 9/2/2023 | SFR Championship Series Regionals 13-14 |
| #4 | 6/3/2023 | SFR Championship Series Regionals 7-8 | #9 | 9/3/2023 | SFR Championship Series Regionals 13-14 |
| #5 | 6/4/2023 | SFR Championship Series Regionals 7-8 | | | |

Printed:: 9/7/2023 12:05:06 PM

Printed:: 9/7/2023 12:05:06 PM

Championship Standings of FFT SFR Point Standings

FFT SFR Point Standings

2023

| | | | | | | #1 | #2 | #3 | #4 | #5 | <u>#6</u> |
|-----|-----|------------------|-------|------|-----|----|----|----|----|----|-----------|
| Pos | No. | Name | Total | Diff | Gap | Ra | Ra | Ra | Ra | Ra | Ra |
| 1 | 44 | Jon Brandstad | 82 | 0 | 0 | 25 | 21 | х | х | 18 | 18 |
| 2 | 5 | Eric Little | 59 | 23 | 23 | x | х | 17 | NF | 21 | 21 |
| 3 | 83 | Brian Forster | 37 | 45 | 22 | 21 | х | 16 | NS | х | х |
| 4 | 27 | Stewart Paterson | 25 | 57 | 12 | х | 25 | х | х | х | х |

Event Legend

| #1 | 6/3/2023 | SFR Championship Series Regionals 7-8 | #4 | 7/30/2023 | SFR Championship Series Regionals 11-12 |
|----|-----------|---|----|-----------|---|
| #2 | 6/4/2023 | SFR Championship Series Regionals 7-8 | #5 | 9/2/2023 | SFR Championship Series Regionals 13-14 |
| #3 | 7/29/2023 | SFR Championship Series Regionals 11-12 | #6 | 9/3/2023 | SFR Championship Series Regionals 13-14 |

Printed:: 9/7/2023 12:05:06 PM

Championship Standings of FS SFR Point Standings 2023

FS SFR Point Standings 2023

2023

| | | | | | | #1 | #2 | #3 | #4 | |
|---------|-----|--------------|------------|------|-----|----|----|----|----|---|
| Pos | No. | Name | Total | Diff | Gap | Ra | Ra | Ra | Ra | |
| 1 | 08 | Alice Kutsyy | <i>7</i> 5 | 0 | 0 | 0 | 25 | 25 | 25 | ĺ |

Event Legend

| #1 | 7/29/2023 | SFR Championship Series Regionals 11-12 | #3 9/2/2023 | SFR Championship Series Regionals 13-14 |
|----|-----------|---|-------------|---|
| #2 | 7/30/2023 | SFR Championship Series Regionals 11-12 | #4 9/3/2023 | SFR Championship Series Regionals 13-14 |

Championship Standings of FST SFR Point Standings 2023 Printed:: 9/7/2023 12:05:06 PM

FST SFR Point Standings 2023

2023

| | | | | | | #1 |
|-----|-----|--------------|-------|------|-----|----|
| Pos | No. | Name | Total | Diff | Gap | Ra |
| 1 | 33 | Chris Poncin | 25 | 0 | 0 | 25 |

28 | SFRSCCA. OCTOBER 2023

Event Legend

#1 9/3/2023 SFR Championship Series Regionals 13-14

Championship Standings of FV SFR Point Standings 2023

Printed:: 9/7/2023 12:05:06 PM

FV SFR Point Standings 2023

2023

| | | | | | | #1 | #2 | #3 | #4 | #70 | #10 | #/ |
|-----|-----|-----------------|-------|------|-----|----|----|----|----|-----|-----|----|
| Pos | No. | Name | Total | Diff | Gap | Ra | Ra | Ra | Ra | Ra | Ra | Ra |
| 1 | 41 | Ron Wake | 121 | 0 | 0 | 21 | 25 | 25 | х | х | 25 | 25 |
| 2 | 02 | Brent J. Milner | 68 | 53 | 53 | х | х | х | 25 | 25 | 18 | NS |
| 3 | 3 | Blake Tatum | 46 | 75 | 22 | 25 | 21 | NF | х | х | х | х |
| 4 | 40 | Mace Gjerman | 42 | 79 | 4 | х | х | х | х | х | 21 | 21 |
| 5 | 40 | Donald Manthe | 18 | 103 | 24 | 18 | х | х | х | х | х | х |
| 6 | 32 | Chris Poncin | 16 | 105 | 2 | 16 | х | х | х | х | х | х |
| 7 | 10 | Lawrence Bacon | 0 | 121 | 16 | NS | х | х | х | х | х | х |

Event Legend

| #1 | 5/7/2023 | SFR Western Shootout | #5 | 7/30/2023 | SFR Championship Series Regionals 11-12 |
|----|-----------|---|----|-----------|---|
| #2 | 6/3/2023 | SFR Championship Series Regionals 7-8 | #6 | 9/2/2023 | SFR Championship Series Regionals 13-14 |
| #3 | 6/4/2023 | SFR Championship Series Regionals 7-8 | #7 | 9/3/2023 | SFR Championship Series Regionals 13-14 |
| #4 | 7/29/2023 | SFR Championship Series Regionals 11-12 | | | |

Group 5

Championship Standings of B-Spec SFR Point Standings

Printed:: 9/3/2023 4:34:43 PM

B-Spec SFR Point Standings

2023

| | | | | | | #1 | #2 | #3 | #4 | #O | #10 |
|-----|-----|---------------|-------|------|-----|----|----|----|----|----|-----|
| Pos | No. | Name | Total | Diff | Gap | Ra | Ra | Ra | Ra | Ra | Ra |
| 1 | 42 | Tom Tuttle | 50 | 0 | 0 | х | х | х | х | 25 | 25 |
| 2 | 23 | Carl Young | 50 | 0 | 0 | х | х | 25 | 25 | х | х |
| 3 | 21 | Karthik Rao | 25 | 25 | 25 | 25 | х | х | х | х | х |
| 4 | 21 | Thomas Lepper | 0 | 50 | 25 | х | NS | х | х | х | х |

Event Legend

| #1 | 4/15/2023 | SFR Championship Series 5-6 | #4 7/30 | 0/2023 | SFR Championship Series Regionals 11-12 |
|----|-----------|---|---------|--------|---|
| #2 | 5/7/2023 | SFR Western Shootout | #5 9/2 | 2/2023 | SFR Championship Series Regionals 13-14 |
| #3 | 7/29/2023 | SFR Championship Series Regionals 11-12 | #6 9/3 | 3/2023 | SFR Championship Series Regionals 13-14 |

Championship Standings of FP SFR Point Standings

Printed:: 9/3/2023 4:34:43 PM

FP SFR Point Standings

2023

| _ | | | | | | | <u>#1</u> | #2 | #3 | #4 | |
|---|-----|-----|------------|-------|------|-----|-----------|----|----|----|--|
| | Pos | No. | Name | Total | Diff | Gap | Ra | Ra | Ra | Ra | |
| Ī | 1 | 88 | Taz Harvey | 50 | 0 | 0 | 25 | 25 | х | х | |
| | 2 | 7 | Bill Okell | 50 | 0 | 0 | х | х | 25 | 25 | |

Event Legend

| #1 | 7/29/2023 | SFR Championship Series Regionals 11-12 | #3 9/2/2023 | SFR Championship Series Regionals 13-14 |
|----|-----------|---|-------------|---|
| #2 | 7/30/2023 | SFR Championship Series Regionals 11-12 | #4 9/3/2023 | SFR Championship Series Regionals 13-14 |

Championship Standings of GTL SFR Point Standings 2023

Printed:: 9/3/2023 4:34:43 PM

GTL SFR Point Standings 2023

| | | | | | | #1 | #2 | #3 | #4 | #5 | #6 | #/ |
|-----|-----|-----------------|-------|------|-----|----|----|----|----|----|----|----|
| Pos | No. | Name | Total | Diff | Gap | Ra | GP | Ra | Ra | Ra | Ra | Ra |
| 1 | 29 | Marc Davis | 139 | 0 | 0 | x | 25 | 25 | 21 | 18 | 25 | 25 |
| 2 | 5 | Richard Apodaca | 46 | 93 | 93 | х | х | х | 25 | 21 | х | х |
| 3 | 95 | Tim Linerud | 0 | 139 | 46 | NS | х | х | х | х | х | х |

Event Legend

| #1 | 5/7/2023 | SFR Western Shootout | #5 | 7/30/2023 | SFR Championship Series Regionals 11-12 |
|----|-----------|---|----|-----------|---|
| #2 | 6/3/2023 | SFR Championship Series Regionals 7-8 | #6 | 9/2/2023 | SFR Championship Series Regionals 13-14 |
| #3 | 6/4/2023 | SFR Championship Series Regionals 7-8 | #7 | 9/3/2023 | SFR Championship Series Regionals 13-14 |
| #4 | 7/29/2023 | SFR Championship Series Regionals 11-12 | | | |

HP SFR Point Standings 2023

2023

| | | | | | | #1 | #2 | <u>#3</u> |
|-----|-----|-------------|-------|------|-----|----|----|-----------|
| Pos | No. | Name | Total | Diff | Gap | Ra | Ra | Ra |
| 1 | 00 | Lee Fleming | 0 | 0 | 0 | NS | NF | NS |

Event Legend

| #1 | 5/7/2023 | SFR Western Shootout | #3 | 7/30/2023 | SFR Championship Series Regionals 11-12 |
|----|-----------|--|----|-----------|---|
| #0 | 7/20/2022 | CED Championahin Carina Degianah 11.12 | | | |

Championship Standings of ITA SFR Point Standings 2023

Printed:: 9/3/2023 4:34:43 PM

ITA SFR Point Standings 2023

| 20 | ഗ | | | | | | | | | | | | | | | | |
|-----|-----|----------------------|-------|------|-----|----|----|----|----|----|-----|----|----|----|-----|-----|-----|
| | | | | | | #1 | #2 | #3 | #4 | #5 | #6 | #7 | #8 | #9 | #10 | #11 | #12 |
| Pos | No. | Name | Total | Diff | Gap | Ra | Ra | Ra | Ra | Ra | Ra | GP | Ra | Ra | Ra | Ra | Ra |
| 1 | 186 | Peter Phung | 187 | 0 | 0 | 14 | 15 | 13 | 17 | 18 | 21 | х | 18 | 18 | 17 | 15 | 21 |
| 2 | 34 | David Vrane | 177 | 10 | 10 | 15 | 13 | 14 | 18 | 25 | 25 | 25 | 25 | 17 | NF | х | х |
| 3 | 71 | Matthew Wyatt | 143 | 44 | 34 | 17 | 18 | 16 | NS | 21 | х | 21 | 21 | 15 | 14 | х | х |
| 4 | 49 | Rob Fuller | 91 | 96 | 52 | x | х | х | х | х | х | х | х | 16 | 25 | 25 | 25 |
| 5 | 118 | Kirk Williams | 79 | 108 | 12 | 13 | 17 | х | х | х | х | х | х | 13 | NS | 18 | 18 |
| 6 | 4 | Dan Pruzan | 79 | 108 | 0 | 16 | NF | х | х | 17 | 18 | х | х | х | х | 13 | 15 |
| 7 | 45 | Mark Means | 78 | 109 | 1 | х | х | 15 | NS | х | х | х | х | 14 | 16 | 17 | 16 |
| 8 | 2 | Ross Lindell | 63 | 124 | 15 | 21 | 21 | х | х | х | х | х | х | х | х | 21 | NF |
| 9 | 30 | Richard Bailey | 58 | 129 | 5 | 18 | 16 | х | х | х | х | х | х | 10 | NS | 14 | NS |
| 10 | 37 | Sean Lovett | 50 | 137 | 8 | 25 | 25 | х | х | х | х | х | х | х | х | х | х |
| 11 | 132 | Fabrice Gallez | 49 | 138 | 1 | 10 | 12 | х | х | х | х | х | х | 12 | 15 | х | х |
| 12 | 119 | Wa Huong | 46 | 141 | 3 | х | х | х | х | х | х | х | х | 25 | 21 | х | х |
| 13 | 14 | Keira Howard | 44 | 143 | 2 | х | х | х | х | 13 | 16 | х | 15 | х | х | х | х |
| 14 | 85 | Scott Carter | 43 | 144 | 1 | х | х | 18 | 25 | х | х | х | х | х | х | х | х |
| 15 | 43 | Michael Herbert | 42 | 145 | 1 | x | х | х | х | 16 | ONS | х | х | х | х | 12 | 14 |
| 16 | 89 | Kevin Carter | 41 | 146 | 1 | x | х | 25 | 16 | х | х | х | х | х | х | х | х |
| 17 | 0 | Suzanne Cobos | 41 | 146 | 0 | х | х | х | х | х | х | х | х | 8 | 13 | 9 | 11 |
| 18 | 199 | Frank Zucchi | 39 | 148 | 2 | x | х | х | х | х | х | х | х | 21 | 18 | х | х |
| 19 | 72 | Michael Neumeyer | 38 | 149 | 1 | × | х | 17 | 21 | х | х | х | х | х | х | х | х |
| 20 | 55 | Aravind Ramachandran | 37 | 150 | 1 | х | х | 8 | NS | х | х | 18 | NS | х | х | 11 | NS |
| 21 | 43 | Michael Olivier | 33 | 154 | 4 | х | х | х | х | х | х | 17 | 16 | х | х | х | х |

| 22 | 44 | Anand Ramachandran | 31 | 156 | 2 | х | х | 9 | NS | х | х | 16 | NS | х | х | 6 | NS |
|----|-----|--------------------|----|-----|---|----|----|----|----|----|----|----|----|----|----|----|----|
| 23 | 136 | April Halliday | 31 | 156 | 0 | х | х | х | х | 14 | 17 | х | х | х | х | х | х |
| 24 | 8 | Vaclav Harvey | 31 | 156 | 0 | х | х | х | х | х | х | х | х | 6 | 11 | 5 | 9 |
| 25 | 168 | Frances Yankie | 26 | 161 | 5 | х | х | х | х | х | х | х | х | 4 | 10 | 4 | 8 |
| 26 | 28 | Dwayne Komush | 25 | 162 | 1 | 11 | NS | х | х | х | х | х | х | 5 | 9 | х | х |
| 27 | 68 | John Stuart | 23 | 164 | 2 | х | х | х | х | х | х | х | х | NS | NF | 10 | 13 |
| 28 | 39 | Robert Epstein | 21 | 166 | 2 | х | х | 21 | NS | х | х | х | х | х | х | х | х |
| 29 | 14 | Scott Howard | 21 | 166 | 0 | х | х | х | х | х | х | х | х | 9 | 12 | х | х |
| 30 | 24 | Jayceton Lapid | 20 | 167 | 1 | х | х | х | х | х | х | х | х | x | NS | 3 | 17 |
| 31 | 88 | Michael Chang | 20 | 167 | 0 | х | х | х | х | х | х | х | х | х | х | 8 | 12 |
| 32 | 59 | Mike Ray | 16 | 171 | 4 | х | х | х | х | х | х | х | х | х | х | 16 | NS |
| 33 | 44 | Nicholas Bowers | 12 | 175 | 4 | х | х | х | х | 12 | NS | х | х | х | х | х | х |
| 34 | 2 | Nolan Stinger | 12 | 175 | 0 | х | х | 12 | NS | х | х | х | х | х | х | х | х |
| 35 | 50 | Tupper Hull | 11 | 176 | 1 | х | х | х | х | х | х | х | х | 11 | NS | х | х |
| 36 | 92 | lan Epstein | 11 | 176 | 0 | х | х | 11 | NS | х | х | х | х | х | х | х | х |
| 37 | 68 | Tom Brown | 7 | 180 | 4 | х | х | 7 | NS | х | х | х | х | х | х | х | х |

Event Legend

| #1 | 2/25/2023 | SFR Championship Series 1-2 | #7 | 6/3/2023 | SFR Championship Series Regionals 7-8 |
|----|-----------|-----------------------------|-----|-----------|---|
| #2 | 2/26/2023 | SFR Championship Series 1-2 | #8 | 6/4/2023 | SFR Championship Series Regionals 7-8 |
| #3 | 3/18/2023 | SFR Championship Series 3-4 | #9 | 7/29/2023 | SFR Championship Series Regionals 11-12 |
| #4 | 3/19/2023 | SFR Championship Series 3-4 | #10 | 7/30/2023 | SFR Championship Series Regionals 11-12 |
| #5 | 4/15/2023 | SFR Championship Series 5-6 | #11 | 9/2/2023 | SFR Championship Series Regionals 13-14 |
| #6 | 4/16/2023 | SFR Championship Series 5-6 | #12 | 9/3/2023 | SFR Championship Series Regionals 13-14 |

Printed:: 9/3/2023 4:34:43 PM

Championship Standings of ITR SFR Point Standings

ITR SFR Point Standings

2023

| | | | | | | #1 | #2 | #0 | -#4 | #0 | #0 |
|-----|-----|--------------|-------|------|-----|----|-----|----|-----|----|---------------|
| Pos | No. | Name | Total | Diff | Gap | Ra | Ra | Ra | Ra | Ra | Ra |
| 1 | 79 | Tim Weaver | 100 | 0 | 0 | х | х | 25 | 25 | 25 | 25 |
| 2 | 146 | Andy Boulger | 25 | 75 | 75 | 25 | ONS | х | х | х | х |
| 3 | 21 | Karthik Rao | 25 | 75 | 0 | х | 25 | х | х | х | х |
| | | | | | | | | | | | $\overline{}$ |

Event Legend

| #1 | 4/15/2023 | SFR Championship Series 5-6 | #4 | 7/30/2023 | SFR Championship Series Regionals 11-12 |
|----|-----------|---|----|-----------|---|
| #2 | 4/16/2023 | SFR Championship Series 5-6 | #5 | 9/2/2023 | SFR Championship Series Regionals 13-14 |
| #3 | 7/29/2023 | SFR Championship Series Regionals 11-12 | #6 | 9/3/2023 | SFR Championship Series Regionals 13-14 |

Printed:: 9/3/2023 4:34:43 PM

Championship Standings of ITS SFR Point Standings

ITS SFR Point Standings

| | | | | | | #1 | #2 | #3 | #4 | #5 | #6 | #7 | #8_ |
|-----|-----|-----------------|-------|------|-----|----|----|----|----|----|----|----|-----|
| Pos | No. | Name | Total | Diff | Gap | Ra | Ra | Ra | GP | Ra | Ra | Ra | Ra |
| 1 | 37 | Sean Lovett | 100 | 0 | 0 | 25 | 25 | 25 | х | х | х | х | 25 |
| 2 | 2 | Nolan Stinger | 75 | 25 | 25 | х | х | х | NF | 25 | 25 | 25 | х |
| 3 | 121 | Vadim Kutsyy | 63 | 37 | 12 | х | х | х | х | х | 21 | 21 | 21 |
| 4 | 129 | Cassandra Frank | 18 | 82 | 45 | х | х | х | х | х | х | х | 18 |

| E١ | <i>v</i> ent | Leger | χ |
|----|--------------|-------|---|
| | | | |

| #1 | 3/18/2023 | SFR Championship Series 3-4 | #5 | 6/4/2023 | SFR Championship Series Regionals 7-8 |
|----|-----------|---------------------------------------|-----------|-----------|---|
| #2 | 3/19/2023 | SFR Championship Series 3-4 | #6 | 7/29/2023 | SFR Championship Series Regionals 11-12 |
| #3 | 4/15/2023 | SFR Championship Series 5-6 | #7 | 7/30/2023 | SFR Championship Series Regionals 11-12 |
| #4 | 6/3/2023 | SFR Championship Series Regionals 7-8 | #8 | 9/2/2023 | SFR Championship Series Regionals 13-14 |

Championship Standings of ITX SFR Point Standings 2023

Printed:: 9/3/2023 4:34:43 PM

ITX SFR Point Standings 2023

2023

| | | | | | | #1 | #2 | #3 | #4 | #5 | #6 | #7 | #8 | #9 | #10 | #11 | #12 |
|-----|-----|----------------------|-------|------|-----|----|----|----|----|----|----|----|----|----|-----|-----|-----|
| Pos | No. | Name | Total | Diff | Gap | Ra | Ra | Ra | Ra | Ra | Ra | GP | Ra | Ra | Ra | Ra | Ra |
| 1 | 155 | Nuno Goncalves Pedro | 221 | 0 | 0 | 18 | 18 | 15 | 16 | 25 | 21 | 18 | 17 | 17 | 17 | 21 | 18 |
| 2 | 27 | Jared Korth | 160 | 61 | 61 | 25 | 25 | 25 | 18 | х | х | х | х | 21 | 21 | NF | 25 |
| 3 | 54 | David Covin | 153 | 68 | 7 | 21 | 21 | 18 | 25 | NS | 25 | NF | 25 | 18 | NS | х | х |
| 4 | 133 | Matthew Singler | 88 | 133 | 65 | х | х | 21 | 21 | х | х | 25 | 21 | х | х | х | х |
| 5 | 66 | Caitlyn Singler | 73 | 148 | 15 | х | х | 17 | 17 | х | х | 21 | 18 | х | х | х | х |
| 6 | 136 | Joseph Carl | 50 | 171 | 23 | х | х | х | х | х | х | х | х | 25 | 25 | х | х |
| 7 | 97 | David Swig | 46 | 175 | 4 | х | х | х | х | х | х | х | х | х | х | 25 | 21 |
| 8 | 92 | David McCoy | 35 | 186 | 11 | х | х | х | х | х | х | х | х | х | х | 18 | 17 |
| 9 | 44 | Tim Gregorio | 34 | 187 | 1 | х | х | х | х | х | х | х | х | 16 | 18 | х | х |
| 10 | 110 | Keira Howard | 33 | 188 | 1 | 16 | 17 | х | х | х | х | х | х | х | х | х | х |
| 11 | 27 | Keith Korth | 33 | 188 | 0 | х | х | х | х | х | х | 17 | 16 | х | х | х | х |
| 12 | 81 | Nathaniel Chait | 31 | 190 | 2 | х | х | х | х | х | х | х | х | 15 | 16 | х | х |
| 13 | 98 | Vitek Harvey | 29 | 192 | 2 | х | х | 14 | 15 | х | х | х | х | х | х | х | х |
| 14 | 07 | Taz Harvey | 17 | 204 | 12 | х | х | х | х | х | х | х | х | х | х | 17 | NF |
| 15 | 98 | Greg Powell | 17 | 204 | 0 | 17 | NS | х | х | х | х | х | х | х | х | х | х |
| 16 | 16 | Malon Brown | 16 | 205 | 1 | х | х | 16 | NS | х | х | х | х | х | х | х | х |
| 17 | 115 | Matthew Wyatt | 0 | 221 | 16 | х | х | х | х | х | NS | х | х | х | х | х | х |
| | | | | | | | | | | | | | | | • | | - |

Event Legend

| #1 | 2/25/2023 | SFR Championship Series 1-2 | #7 | 6/3/2023 | SFR Championship Series Regionals 7-8 |
|----|-----------|-----------------------------|-----|-----------|---|
| #2 | 2/26/2023 | SFR Championship Series 1-2 | #8 | 6/4/2023 | SFR Championship Series Regionals 7-8 |
| #3 | 3/18/2023 | SFR Championship Series 3-4 | #9 | 7/29/2023 | SFR Championship Series Regionals 11-12 |
| #4 | 3/19/2023 | SFR Championship Series 3-4 | #10 | 7/30/2023 | SFR Championship Series Regionals 11-12 |
| #5 | 4/15/2023 | SFR Championship Series 5-6 | #11 | 9/2/2023 | SFR Championship Series Regionals 13-14 |
| #6 | 4/16/2023 | SFR Championship Series 5-6 | #12 | 9/3/2023 | SFR Championship Series Regionals 13-14 |

Printed:: 9/3/2023 4:34:43 PM

Championship Standings of SMG SFR Point Standings 2023

SMG SFR Point Standings 2023

| | | | | | | #1 | #2 | #3 | #4 | #5 | #6 | #7 | #8 | #9 | #10 | #11 | #12 |
|-----|-----|----------------|-------|------|-----|----|----|----|----|----|----|----|----|----|-----|-----|-----|
| Pos | No. | Name | Total | Diff | Gap | Ra | Ra | Ra | Ra | Ra | Ra | GP | Ra | Ra | Ra | Ra | Ra |
| 1 | 11 | Roger Eagleton | 175 | 0 | 0 | 25 | NS | х | х | 25 | 25 | 25 | 25 | х | х | 25 | 25 |
| 2 | 130 | Matt Lituchy | 121 | 54 | 54 | 17 | NS | х | х | 17 | 17 | 18 | 17 | х | х | 18 | 17 |
| 3 | 164 | Michael Smith | 110 | 65 | 11 | х | х | 25 | NS | 18 | NS | х | х | 25 | 21 | 21 | NS |
| 4 | 10 | Michael Lowe | 88 | 87 | 22 | NS | 18 | х | х | х | х | 17 | 18 | 18 | 17 | х | х |
| 5 | 99 | Vitek Harvey | 84 | 91 | 4 | х | х | х | х | 16 | 18 | х | х | 16 | NS | 16 | 18 |
| 6 | 99 | Brian Lock | 46 | 129 | 38 | 21 | 25 | х | х | х | х | х | х | х | х | х | х |
| 7 | 87 | Adam Enticknap | 46 | 129 | 0 | х | х | х | х | х | х | х | х | 21 | 25 | х | х |
| 8 | 39 | Ken Pedersen | 42 | 133 | 4 | х | х | х | х | 21 | 21 | х | х | х | х | х | х |

| 9 | 33 | Amir Haleem | 39 | 136 | 3 | 18 | 21 | х | х | х | х | х | х | х | | х |
|----|----|----------------|----|-----|---|----|----|---|---|---|---|---|----|----|---|---|
| 10 | 18 | Robert Brayton | 38 | 137 | 1 | х | х | х | х | х | х | | х | | | |
| 11 | 33 | Lome Leibel | 35 | 140 | 3 | х | х | х | х | х | х | х | 17 | 18 | х | х |

| | | Event Legend | | | |
|----|-----------|-----------------------------|-------|-----------|---|
| #1 | 2/25/2023 | SFR Championship Series 1-2 | #7 | 6/3/2023 | SFR Championship Series Regionals 7-8 |
| #2 | 2/26/2023 | SFR Championship Series 1-2 | #8 | 6/4/2023 | SFR Championship Series Regionals 7-8 |
| #3 | 3/18/2023 | SFR Championship Series 3-4 | #9 7 | 7/29/2023 | SFR Championship Series Regionals 11-12 |
| #4 | 3/19/2023 | SFR Championship Series 3-4 | #10 7 | //30/2023 | SFR Championship Series Regionals 11-12 |
| #5 | 4/15/2023 | SFR Championship Series 5-6 | #11 | 9/2/2023 | SFR Championship Series Regionals 13-14 |
| #6 | 4/16/2023 | SFR Championship Series 5-6 | #12 | 9/3/2023 | SFR Championship Series Regionals 13-14 |

Championship Standings of SSC5 SFR Point Standings 2023 Printed:: 9/3/2023 4:34:43 PM

SSC5 SFR Point Standings 2023

2023

| | | | | | | #1 | #2 | #3 | #4 | #5 | _#6_ |
|-----|-----|------------------|-------|------|-----|----|----|----|----|----|------|
| Pos | No. | Name | Total | Diff | Gap | Ra | Ra | Ra | Ra | Ra | Ra |
| 1 | 131 | Craig Walker | 100 | 0 | 0 | 25 | 25 | х | х | 25 | 25 |
| 2 | 131 | Craig Walker | 50 | 50 | 50 | х | х | 25 | 25 | х | х |
| 3 | 58 | Timothy Sullivan | 21 | 79 | 29 | x | х | х | х | 21 | SNC |

Event Legend #1 4/15/2023 SFR Championship Series 5-6 #4 7/30/2023 SFR Championship Series Regionals 11-12 #2 4/16/2023 SFR Championship Series 5-6 #5 9/2/2023 SFR Championship Series Regionals 13-14 #3 7/29/2023 SFR Championship Series Regionals 11-12 #6 9/3/2023 SFR Championship Series Regionals 13-14

Championship Standings of STL SFR Point Standings 2023 Printed:: 9/3/2023 4:34:43 PM

STL SFR Point Standings 2023

| | | | | | | #1 | #2 | #3 | #4 | #5 | #6 | #7 | #8 | #9 | #10 | <u>#11</u> |
|-----|-----|-------------------|-------|------|-----|----|----|----|----|----|----|----|----|----|-----|------------|
| Pos | No. | Name | Total | Diff | Gap | Ra | Ra |
| 1 | 72 | Michael Neumeyer | 131 | 0 | 0 | 25 | NS | х | х | 17 | NF | х | 25 | 25 | 18 | 21 |
| 2 | 111 | Patrick Drinkwine | 107 | 24 | 24 | х | х | х | х | 16 | 16 | х | 21 | 21 | 16 | 17 |
| 3 | 10 | Wesley Molino | 100 | 31 | 7 | х | х | х | х | 25 | 25 | х | х | х | 25 | 25 |
| 4 | 116 | Ryan Gutile | 92 | 39 | 8 | х | х | х | х | 21 | 18 | 18 | х | х | 17 | 18 |
| 5 | 2 | Keith Korth | 82 | 49 | 10 | х | х | 21 | NS | 15 | 15 | х | х | х | 15 | 16 |
| 6 | 8 | Taz Harvey | 50 | 81 | 32 | х | х | 25 | 25 | х | х | х | х | х | х | x |
| 7 | 07 | Tim Auger | 25 | 106 | 25 | х | х | NF | NS | х | х | 25 | х | х | х | x |
| 8 | 94 | Lawrence Murdter | 21 | 110 | 4 | 21 | NS | х | х | х | х | х | х | х | х | x |
| 9 | 37 | Sean Lovett | 17 | 114 | 4 | х | х | х | х | х | 17 | х | х | х | х | х |
| 10 | 23 | Carl Young | 0 | 131 | 17 | х | х | х | х | х | х | NS | х | х | х | х |

| | | Event Legend | | | |
|----|-----------|-----------------------------|-----|-----------|---|
| #1 | 2/25/2023 | SFR Championship Series 1-2 | #7 | 5/7/2023 | SFR Western Shootout |
| #2 | 2/26/2023 | SFR Championship Series 1-2 | #8 | 7/29/2023 | SFR Championship Series Regionals 11-12 |
| #3 | 3/18/2023 | SFR Championship Series 3-4 | #9 | 7/30/2023 | SFR Championship Series Regionals 11-12 |
| #4 | 3/19/2023 | SFR Championship Series 3-4 | #10 | 9/2/2023 | SFR Championship Series Regionals 13-14 |
| #5 | 4/15/2023 | SFR Championship Series 5-6 | #11 | 9/3/2023 | SFR Championship Series Regionals 13-14 |
| #6 | 4/16/2023 | SFR Championship Series 5-6 | | | |

Championship Standings of STU SFR Point Standings 2023

STU SFR Point Standings 2023

2023

| | | #1 #2 | 2 #3 | #4 # | 5 #6 | #7 | #8 | #9 | #10 | #11 | #12 | #13 |
|-------------------------------------|------------------------------------|---------------|------------|--------|------|----|----|----|--------|----------|-------------------|-----------------------|
| No. Name | Total Diff Gap | p Ra Ra | a Ra | Ra F | a Ra | Ra | GP | Ra | Ra | Ra | Ra | Ra |
| 77 Wilson Powell | 193 0 0 | 0 25 NS | SINS | NS 2 | 5 25 | 25 | 25 | 25 | 18 | NS | 25 | NS |
| 9 Rylan Hazelton | 50 143 143 | 3 x x | x x | х | x x | NF | х | х | 25 | 25 | х | х |
| 61 Ryan Carl | 37 156 13 | 3 x x | x x | x | x x | x | х | х | 16 | 21 | x | х |
| 42 Nathan Pope | 21 172 16 | 6 x x | x x | x | x x | 21 | х | х | х | х | х | х |
| 117 Will Clark | 21 172 0 | 0 x x | x x | x 2 | 1)NS | x | х | х | х | х | х | х |
| 12 Matt Reed | 21 172 0 | 0 x x | x x | x | x x | x | х | х | 21 | NS | x | х |
| 112 Scott Critchley | 18 175 3 | 3 x x | x x | x | x x | x | х | х | х | 18 | х | х |
| 123 Tommy McCarthy | 17 176 1 | 1 x x | x x | х | х х | 17 | х | х | х | х | х | х |
| 12 Matt Reed 112 Scott Critchley | 21 172 0 18 175 3 | 0 x x x 3 x x | x x x x | x x | x x | × | x | | x x | x 21 x x | x 21 NS x x 18 | x 21 NS x x x 18 x |

Event Legend

| #1 | 2/25/2023 | SFR Championship Series 1-2 | #8 | 6/3/2023 | SFR Championship Series Regionals 7-8 |
|----|-----------|-----------------------------|-----|-----------|---|
| #2 | 2/26/2023 | SFR Championship Series 1-2 | #9 | 6/4/2023 | SFR Championship Series Regionals 7-8 |
| #3 | 3/18/2023 | SFR Championship Series 3-4 | #10 | 7/29/2023 | SFR Championship Series Regionals 11-12 |
| #4 | 3/19/2023 | SFR Championship Series 3-4 | #11 | 7/30/2023 | SFR Championship Series Regionals 11-12 |
| #5 | 4/15/2023 | SFR Championship Series 5-6 | #12 | 9/2/2023 | SFR Championship Series Regionals 13-14 |
| #6 | 4/16/2023 | SFR Championship Series 5-6 | #13 | 9/3/2023 | SFR Championship Series Regionals 13-14 |
| #7 | 5/7/2023 | SER Western Shootout | | | |

Printed:: 9/3/2023 4:34:43 PM

Printed:: 9/3/2023 4:34:43 PM

Championship Standings of T4 SFR Point Standings 2023

T4 SFR Point Standings 2023

2023

| | | | | | | #1 | #2 | <u>#3</u> | #4 | #5 | #6 | #/ | #8 | #9 | #10 | #11 |
|-----|-----|------------------|-------|------|-----|----|----|-----------|----|----|----|----|----|----|-----|-----|
| Pos | No. | Name | Total | Diff | Gap | Ra | Ra | Ra | Ra | Ra | GP | Ra | Ra | Ra | Ra | Ra |
| 1 | 75 | Mauro Pellegrini | 171 | 0 | 0 | 25 | NS | 21 | 25 | х | 25 | 25 | х | х | 25 | 25 |
| 2 | 36 | Tony Kiratsous | 46 | 125 | 125 | x | х | х | х | NS | х | х | 21 | 25 | х | х |
| 3 | 96 | Christian Strain | 25 | 146 | 21 | х | х | 25 | NS | х | х | х | х | х | х | х |
| 4 | 13 | Ben French | 25 | 146 | 0 | х | х | х | х | 25 | х | х | х | x | х | х |
| 5 | 78 | Izzy Sanchez | 0 | 171 | 25 | х | х | х | х | NS | х | х | х | х | х | х |
| | | | | | | | | | | | | | | | | |

Event Legend 3/18/2023 SFR Championship Series 3-4 SFR Championship Series Regionals 7-8 #1 #7 6/2/2023 #2 3/19/2023 SFR Championship Series 3-4 SFR Championship Series Regionals 11-12 #8 7/29/2023 4/15/2023 SFR Championship Series 5-6 SFR Championship Series Regionals 11-12 #3 #9 7/30/2023 #4 4/16/2023 SFR Championship Series 5-6 #10 9/2/2023 SFR Championship Series Regionals 13-14 #5 5/7/2023 SFR Western Shootout #11 9/3/2023 SFR Championship Series Regionals 13-14 #6 6/3/2023 SFR Championship Series Regionals 7-8

34 | SFRSCCA. OCTOBER 2023

Group 6 —

Championship Standings of SRF SFR Point Standings 2023

Printed:: 9/14/2023 12:24:39 PM

SRF SFR Point Standings 2023

2023

| | | | | | | #1 | #2 | #3 | #4 | #5 | #6 | #7 | #8 | #9 | #10 | #11 | #12 |
|-----|-----|------------------|-------|------|-----|----|----|----|----|----|----|----|----|----|-----|-----|-----|
| Pos | No. | Name | Total | Diff | Gap | Ra | Ra | Ra |
| 1 | 32 | Bruce Richardson | 250 | 0 | 0 | 25 | 25 | 25 | 25 | 25 | 25 | х | х | 25 | 25 | 25 | 25 |
| 2 | 33 | Jacob Woolley | 173 | 77 | 77 | х | х | х | х | 21 | 21 | 25 | 25 | 18 | 21 | 21 | 21 |
| 3 | 16 | Alexander Lueker | 34 | 216 | 139 | х | х | х | х | х | х | х | х | 16 | 18 | х | х |
| 4 | 36 | Mark Lueker | 34 | 216 | 0 | х | х | х | х | х | х | х | х | 17 | 17 | х | х |
| 5 | 03 | Bert Aramburu | 21 | 229 | 13 | х | х | х | х | х | х | х | х | 21 | NS | х | х |
| | | | | | | | | | | | | | | | | | |

Event Legend

| #1 | 2/25/2023 | SFR Championship Series 1-2 | #7 | 6/3/2023 | SFR Championship Series Regionals 7-8 |
|----|-----------|-----------------------------|-----|-----------|---|
| #2 | 2/26/2023 | SFR Championship Series 1-2 | #8 | 6/4/2023 | SFR Championship Series Regionals 7-8 |
| #3 | 3/18/2023 | SFR Championship Series 3-4 | #9 | 7/29/2023 | SFR Championship Series Regionals 11-12 |
| #4 | 3/19/2023 | SFR Championship Series 3-4 | #10 | 7/30/2023 | SFR Championship Series Regionals 11-12 |
| #5 | 4/15/2023 | SFR Championship Series 5-6 | #11 | 9/2/2023 | SFR Championship Series Regionals 13-14 |
| #6 | 4/16/2023 | SFR Championship Series 5-6 | #12 | 9/3/2023 | SFR Championship Series Regionals 13-14 |

Championship Standings of SRF3 SFR Point Standings 2023

Printed:: 9/14/2023 12:24:39 PM

SRF3 SFR Point Standings 2023

| | | | | | | #1 | #2 | #3 | #4 | #5 | #6 | #7 | #8 | #9 | #10 | #11 | #12 | #13 |
|-----|-----|------------------|-------|------|-----|----|----|----|----|----|----|----|----|----|-----|-----|-----|-----|
| Pos | No. | Name | Total | Diff | Gap | Ra | Ra | Ra | Ra |
| 1 | 14 | Greg Hoff | 201 | 0 | 0 | 16 | 17 | 25 | 25 | х | х | х | 21 | 9 | 25 | 25 | 21 | 17 |
| 2 | 57 | Bill Booth | 201 | 0 | 0 | х | x | 21 | 17 | 17 | 25 | 16 | 18 | 21 | 21 | 21 | 9 | 15 |
| 3 | 67 | Sean O'Boyle | 172 | 29 | 29 | 21 | 25 | 17 | 18 | 12 | 16 | 15 | 16 | NF | 0 | 0 | 16 | 16 |
| 4 | 6 | Joe Kou | 170 | 31 | 2 | 17 | NS | 18 | 21 | 21 | 21 | 18 | х | х | 5 | 14 | 17 | 18 |
| 5 | 66 | Brandon Lewis | 161 | 40 | 9 | 18 | 21 | 16 | 15 | 11 | 10 | 11 | 12 | 15 | 6 | 8 | 12 | 6 |
| 6 | 76 | Eric Hand | 161 | 40 | 0 | 15 | 18 | 15 | 16 | 14 | 12 | 10 | 17 | 13 | 11 | 0 | 13 | 7 |
| 7 | 79 | EJ Abed | 120 | 81 | 41 | 12 | 14 | 12 | 13 | 10 | 13 | х | 8 | 12 | 3 | 6 | 7 | 10 |
| 8 | 71 | Jerry Aplass | 100 | 101 | 20 | х | х | 14 | 12 | 13 | 14 | 12 | 9 | 16 | 2 | 0 | 3 | 5 |
| 9 | 116 | Sean Saint | 81 | 120 | 19 | NF | 15 | 13 | 14 | х | х | х | 14 | 11 | х | х | 5 | 9 |
| 10 | 141 | Eric Fulkerson | 79 | 122 | 2 | х | x | х | х | х | х | х | 10 | 18 | 14 | 15 | 10 | 12 |
| 11 | 21 | Paul Mantiply | 73 | 128 | 6 | 14 | 16 | х | х | х | х | х | 11 | 8 | NF | 5 | 8 | 11 |
| 12 | 2 | Lee Douglas | 65 | 136 | 8 | х | x | х | х | 16 | 18 | NS | х | х | 8 | 4 | 11 | 8 |
| 13 | 14 | Haydn Fischer | 63 | 138 | 2 | х | x | х | х | 25 | 17 | 21 | х | х | х | х | х | х |
| 14 | 34 | Umberto Milletti | 50 | 151 | 13 | х | x | х | х | х | х | х | 25 | 25 | х | х | х | х |
| 15 | 81 | Darrell Anderson | 47 | 154 | 3 | х | x | х | х | 15 | 15 | 17 | х | х | х | х | х | х |
| 16 | 00 | Scott Monroe | 37 | 164 | 10 | х | x | х | х | х | х | 3 | х | х | 18 | 16 | х | х |
| 17 | 1 | Tom Burt | 32 | 169 | 5 | х | x | х | х | 18 | NS | 14 | х | х | х | х | х | х |
| 18 | 49 | Bruce Richardson | 31 | 170 | 1 | х | x | х | х | х | х | 4 | 13 | 14 | х | х | х | х |
| 19 | 37 | Dean Crowe | 29 | 172 | 2 | х | x | х | х | 8 | NS | х | 6 | 10 | 0 | 2 | 0 | 3 |
| 20 | 22 | Justin Meretab | 25 | 176 | 4 | 25 | NF | х | х | х | х | х | х | х | х | х | х | х |
| 21 | 99 | Caleb Shrader | 25 | 176 | 0 | х | × | х | х | х | х | 25 | х | х | х | х | х | х |

| 22 | 13 | Nevin Spieker | 24 | 177 | 1 | х | х | х | х | 9 | 11 | х | х | х | 4 | NF | х | х |
|----|-----|------------------|----|-----|---|----|----|---|---|---|----|----|---|----|----|----|---|----|
| 23 | 39 | Edward Rorer | 23 | 178 | 1 | 11 | 12 | х | х | х | х | х | х | х | 0 | 0 | х | х |
| 24 | 55 | Sam Bhaumik | 21 | 180 | 2 | 13 | NS | х | х | х | х | х | 7 | NS | х | х | 1 | х |
| 25 | 3 | Jim Ricketts | 17 | 184 | 4 | х | х | х | х | х | х | 8 | х | х | 0 | 3 | 2 | 4 |
| 26 | 115 | Wa Huong | 17 | 184 | 0 | x | х | х | х | х | х | х | х | х | 17 | 0 | х | х |
| 27 | 188 | Judson Holt | 13 | 188 | 4 | х | х | х | х | х | х | 13 | х | х | х | х | х | х |
| 28 | 27 | Paul Goudy | 7 | 194 | 6 | х | х | х | х | х | х | NS | х | х | 7 | NF | х | х |
| 29 | 7 | John Sollner | 7 | 194 | 0 | х | х | х | х | х | х | 7 | х | х | х | х | х | х |
| 30 | 46 | Adam Eardley | 7 | 194 | 0 | х | х | х | х | х | х | х | х | х | 0 | 7 | x | х |
| 31 | 83 | Paul Luca | 5 | 196 | 2 | х | х | х | х | х | х | 5 | х | х | х | х | х | х |
| 32 | 15 | Jorge Jaramillo | 2 | 199 | 3 | х | х | х | х | х | х | х | х | х | х | х | х | 2 |
| 33 | 75 | Tanner Briggs | 1 | 200 | 1 | х | х | х | х | х | х | х | х | х | 1 | NS | х | х |
| 34 | 22 | Robert S. Davis | 0 | 201 | 1 | х | х | х | х | х | х | х | х | х | 0 | 0 | 0 | NS |
| 35 | 55 | Sam Bhaumik | 0 | 201 | 0 | х | х | х | х | х | х | х | х | х | х | х | x | NS |
| 36 | 49 | Federico Mosconi | 0 | 201 | 0 | х | х | х | х | х | х | NS | х | х | NS | NS | х | х |
| 37 | 17 | John Black | 0 | 201 | 0 | х | х | х | х | х | х | NS | х | х | х | х | х | х |
| 38 | 52 | Graham Woodd | 0 | 201 | 0 | х | х | х | х | х | х | х | х | х | х | 0 | х | х |
| 39 | 94 | Jim Tibor Jr | 0 | 201 | 0 | х | х | х | х | х | х | х | х | х | х | 0 | х | х |
| 40 | 111 | James Schubert | 0 | 201 | 0 | x | х | х | х | х | х | х | х | х | х | 0 | х | х |
| | | | | | | | | | | | | | | | | | | |

| Legend |
|--------|
| |

| #1 | 2/25/2023 | SFR Championship Series 1-2 | #8 | 6/3/2023 | SFR Championship Series Regionals 7-8 |
|----|-----------|-----------------------------|-----|-----------|---|
| #2 | 2/26/2023 | SFR Championship Series 1-2 | #9 | 6/4/2023 | SFR Championship Series Regionals 7-8 |
| #3 | 3/18/2023 | SFR Championship Series 3-4 | #10 | 7/29/2023 | SFR Championship Series Regionals 11-12 |
| #4 | 3/19/2023 | SFR Championship Series 3-4 | #11 | 7/30/2023 | SFR Championship Series Regionals 11-12 |
| #5 | 4/15/2023 | SFR Championship Series 5-6 | #12 | 9/2/2023 | SFR Championship Series Regionals 13-14 |
| #6 | 4/16/2023 | SFR Championship Series 5-6 | #13 | 9/3/2023 | SFR Championship Series Regionals 13-14 |
| #7 | 5/7/2023 | SFR Western Shootout | | | |

Printed:: 9/14/2023 12:24:39 PM

Championship Standings of SRFH SFR Point Standings 2023

SRFH SFR Point Standings 2023

| | | | | | | #1 | #2 | #3 | #4 | #5 | #6 | #7 | #8 | #9 | #10 | #11 | #12 |
|-----|-----|-----------------|-------|------|-----|----|----|----|----|----|----|----|----|----|-----|-----|-----|
| Pos | No. | Name | Total | Diff | Gap | Ra | Ra | Ra |
| 1 | 83 | Paul Luca | 222 | 0 | 0 | 18 | 21 | 16 | 21 | 17 | 21 | 21 | 18 | 17 | 18 | 17 | 17 |
| 2 | 8 | Michael Woolley | 200 | 22 | 22 | x | х | х | х | 25 | 25 | 25 | 25 | 25 | 25 | 25 | 25 |
| 3 | 18 | John Sollner | 117 | 105 | 83 | х | х | 17 | NS | 21 | 16 | NF | 21 | х | х | 21 | 21 |
| 4 | 41 | Ken Woolley | 110 | 112 | 7 | x | х | х | х | 13 | NS | 16 | 15 | 18 | 17 | 15 | 16 |
| 5 | 141 | Eric Fulkerson | 100 | 122 | 10 | 25 | 18 | 25 | 18 | 14 | NS | х | х | х | х | х | х |
| 6 | 51 | Robert Breton | 94 | 128 | 6 | x | х | х | х | х | х | 17 | 17 | 21 | 21 | 18 | NF |
| 7 | 24 | David Wright | 90 | 132 | 4 | x | х | х | х | NS | NS | 15 | 14 | 16 | 16 | 14 | 15 |
| 8 | 3 | Jim Ricketts | 78 | 144 | 12 | 21 | 25 | 15 | 17 | х | х | х | х | х | х | х | х |
| 9 | 39 | Andrew Moore | 73 | 149 | 5 | 17 | NS | х | х | 16 | 15 | x | х | x | х | 12 | 13 |
| 10 | 64 | Edward Rorer | 59 | 163 | 14 | x | х | х | х | 15 | 17 | x | х | х | х | 13 | 14 |
| 11 | 7 | Bill Jordan | 54 | 168 | 5 | х | х | 18 | NF | 18 | 18 | х | х | х | х | х | х |
| 12 | 64 | Haydn Fischer | 46 | 176 | 8 | x | × | 21 | 25 | х | × | x | х | х | x | х | x |
| 13 | 39 | John Heam | 39 | 183 | 7 | х | х | 13 | NS | 12 | 14 | х | х | х | х | х | х |
| 14 | 46 | Jerry Kroll | 34 | 188 | 5 | x | х | x | х | х | x | х | х | х | х | 16 | 18 |
| 15 | 12 | Hank Raymond | 34 | 188 | 0 | x | х | x | х | х | x | 18 | 16 | х | х | х | х |
| 16 | 4 | Frank Valente | 30 | 192 | 4 | х | х | 14 | 16 | х | x | х | х | х | х | х | х |
| | | | | | | | | | | | | | , | | | | _ |

Event Legend #1 2/25/2023 SFR Championship Series 1-2 #7 6/3/2023 SFR Championship Series Regionals 7-8 #2 2/26/2023 SFR Championship Series 1-2 #8 6/4/2023 SFR Championship Series Regionals 7-8 #3 3/18/2023 SFR Championship Series 3-4 #9 7/29/2023 SFR Championship Series Regionals 11-12 #4 3/19/2023 SFR Championship Series 3-4 #10 7/30/2023 SFR Championship Series Regionals 11-12 #5 4/15/2023 SFR Championship Series 5-6 #11 9/2/2023 SFR Championship Series Regionals 13-14 #6 4/16/2023 SFR Championship Series 5-6 #12 9/3/2023 SFR Championship Series Regionals 13-14

Printed:: 9/3/2023 4:35:41 PM

Group 7.

Championship Standings of SM SFR Point Standings 2023

SM SFR Point Standings 2023

2023

| | | | | | | #1 | #2 | #3 | #4 | #5 | #6 | #7 | #8 | #9 | #10 | #11 |
|-----|-----|-------------------|-------|------|-----|----|----|----|----|----|----|----|----|----|-----|-----|
| Pos | No. | Name | Total | Diff | Gap | Ra | Ra |
| 1 | 11 | Tim Wright | 100 | 0 | 0 | 25 | 25 | 25 | 25 | х | х | х | х | х | х | х |
| 2 | 80 | Andrew Wozencroft | 64 | 36 | 36 | х | х | х | х | х | х | 14 | х | х | 25 | 25 |
| 3 | 0 | Suzanne Cobos | 42 | 58 | 22 | х | х | х | х | х | х | х | х | х | 21 | 21 |
| 4 | 8 | Kenny Harvey | 35 | 65 | 7 | х | х | х | х | х | х | х | 17 | 18 | х | х |
| 5 | 114 | Laurent Benkemoun | 35 | 65 | 0 | х | х | х | х | х | х | х | х | х | 17 | 18 |
| 6 | 39 | Francis Genet | 35 | 65 | 0 | х | х | х | х | х | х | х | х | х | 18 | 17 |
| 7 | 81 | Nathaniel Chait | 32 | 68 | 3 | х | х | х | х | х | х | х | 15 | 17 | х | х |
| 8 | 56 | Christian Mali | 25 | 75 | 7 | х | х | х | х | 25 | 0 | х | х | х | х | х |
| 9 | 19 | Eric Lamascus | 21 | 79 | 4 | х | х | х | х | х | х | х | 21 | NS | х | х |
| 10 | 110 | Keira Howard | 18 | 82 | 3 | 18 | 0 | х | х | х | х | х | х | х | х | х |
| 11 | 71 | Matthew Wyatt | 17 | 83 | 1 | х | х | х | х | х | х | 17 | х | х | х | х |
| 12 | 39 | John Kreisa | 16 | 84 | 1 | х | х | х | х | х | х | х | 16 | NS | х | х |
| 13 | 09 | Christoph Fritsch | 16 | 84 | 0 | х | х | х | х | х | х | х | х | х | 16 | х |
| 14 | 13 | Ben French | 15 | 85 | 1 | х | х | х | х | х | х | 15 | х | х | x | х |
| 15 | 51 | Eric Fulkerson | 12 | 88 | 3 | х | х | х | х | х | х | 12 | х | х | x | х |
| 16 | 27 | Scott Story | 11 | 89 | 1 | х | х | х | х | х | х | 11 | х | х | х | х |
| 17 | 88 | Michael Chang | 0 | 100 | 11 | х | х | х | х | х | х | NF | х | х | х | х |
| | | | | | | | | | | | | | | | | - |

| | | Event Legend | | | |
|----|-----------|-----------------------------|-------------------|------|---|
| #1 | 2/25/2023 | SFR Championship Series 1-2 | #7 5/7/ | 2023 | SFR Western Shootout |
| #2 | 2/26/2023 | SFR Championship Series 1-2 | #8 7 <i>/2</i> 9i | 2023 | SFR Championship Series Regionals 11-12 |
| #3 | 3/18/2023 | SFR Championship Series 3-4 | #9 7/30/ | 2023 | SFR Championship Series Regionals 11-12 |
| #4 | 3/19/2023 | SFR Championship Series 3-4 | #10 9/2/ | 2023 | SFR Championship Series Regionals 13-14 |
| #5 | 4/15/2023 | SFR Championship Series 5-6 | #11 9/3/ | 2023 | SFR Championship Series Regionals 13-14 |

Championship Standings of SMT SFR Point Standings 2023 Printed:: 9/3/2023 4:35:41 PM

SFR Championship Series 5-6

SMT SFR Point Standings 2023

4/16/2023

2023

#6

| | | | | | | #1 | #2 | #3 | #4 | #5 | #6 | #7 | #8 | #9 | #10 | #11 |
|-----|-----|-------------|-------|------|-----|----|----|----|----|----|----|----|----|----|-----|-----|
| Pos | No. | Name | Total | Diff | Gap | Ra | Ra |
| 1 | 27 | Jared Korth | 162 | 0 | 0 | 0 | 4 | 21 | 18 | 21 | 25 | 25 | 11 | 12 | 25 | NS |
| 2 | 7 | Greg Hoff | 127 | 35 | 35 | 15 | 6 | 25 | х | х | 21 | 18 | 0 | NS | 21 | 21 |
| 3 | 32 | Scott Story | 114 | 48 | 13 | 0 | NF | 13 | 15 | 14 | 18 | 17 | 11 | 5 | 12 | 9 |
| 4 | 54 | David Covin | 109 | 53 | 5 | 21 | 21 | 16 | NF | 16 | NF | 21 | 14 | 0 | х | х |
| 5 | 49 | Rob Fuller | 89 | 73 | 20 | х | х | х | х | х | х | х | 25 | 21 | 18 | 25 |

| | | | | | | — | _ | _ | _ | _ | - | | _ | _ | _ | _ |
|----|-----|----------------------|----|-----|----|----------|----|--------|----|----------|-------------|----------|----|----------|----|---------------|
| 6 | 94 | Ken Sutherland | 88 | 74 | 1 | 25 | 17 | х | 21 | 25 | х | х | х | х | х | х |
| 7 | 22 | Gregory Smoot | 83 | 79 | 5 | х | х | х | 16 | 17 | х | х | 17 | 18 | 15 | 0 |
| 8 | 71 | Matthew Wyatt | 80 | 82 | 3 | 12 | 14 | 4 NF 1 | | х | 16 | 13 | 3 | 8 | х | х |
| 9 | 85 | Scott Carter | 78 | 84 | 2 | x | х | x 17 | | 13 | 17 | 15 | 0 | _7 | x | × |
| 10 | 34 | David Vrane | 77 | 85 | 11 | 5 | 9 | 12 | 8 | 11 | 8 | 14 | 8 | 2 | х | х |
| 11 | 45 | Mark Means | 64 | 98 | 13 | х | х | 15 | 12 | NS | х | х | NF | 6 | 14 | 17 |
| 12 | 2 | Ross Lindell | 63 | 99 | 1 | 16 | 15 | x | х | х | х | х | х | х | 16 | 16 |
| 13 | 89 | kevin Carter | 60 | 102 | 3 | х | х | NS | 17 | 15 | 15 | 8 | 2 | 3 | х | х |
| 14 | 169 | Brian Cross | 57 | 105 | 3 | 13 | 13 | x | х | х | х | х | 15 | 16 | х | х |
| 15 | 14 | Alan Gjedsted | 51 | 111 | 6 | х | 2 | х | х | х | 5 | NS | 9 | NF | 17 | 18 |
| 16 | 168 | Peter Phung | 50 | 112 | 1 | 11 | 11 | 10 | 10 | NS | NS | NS | NS | NS | NS | 8 |
| 17 | 118 | Kirk Williams | 48 | 114 | 2 | 9 | 12 | х | х | х | х | х | 10 | 4 | 13 | NF |
| 18 | 199 | Frank Zucchi | 48 | 114 | 0 | 14 | NS | х | 11 | 12 | х | х | NF | 11 | х | х |
| 19 | 36 | Joseph Carl | 47 | 115 | 1 | х | х | х | х | х | 13 | 16 | 5 | 13 | х | х |
| 20 | 2 | Andres Prieto | 38 | 124 | 9 | x | х | х | х | х | х | х | 21 | 17 | х | х |
| 21 | 30 | Richard Bailey | 38 | 124 | 0 | 10 | 16 | х | х | х | х | х | 4 | NS | 8 | NS |
| 22 | 4 | Dan Pruzan | 36 | 126 | 2 | 8 | NS | х | 6 | 9 | х | х | х | х | 7 | 6 |
| 23 | 82 | Dale Pestes | 34 | 128 | 2 | х | х | 14 | 13 | 7 | х | х | х | х | х | х |
| 24 | 04 | Christopher LaBouff | 33 | 129 | 1 | х | х | х | х | х | х | х | 18 | 15 | х | х |
| 25 | 9 | Roland Kamber | 32 | 130 | 1 | х | х | х | х | х | х | х | 7 | 0 | 10 | 15 |
| 26 | 11 | Tim Wright | 31 | 131 | 1 | х | х | х | 0 | 6 | х | х | х | х | 11 | 14 |
| 27 | 96 | Joan Linehan | 29 | 133 | 2 | 0 | NS | 8 | 3 | NS | 12 | NS | х | х | 5 | 1 |
| 28 | 119 | Wa Huong | 27 | 135 | 2 | х | х | х | х | х | х | х | 13 | 14 | х | х |
| 29 | 82 | Robert Epstein | 26 | 136 | 1 | 7 | 8 | 11 | х | х | х | х | х | х | х | х |
| 30 | 59 | Mike Ray | 24 | 138 | 2 | 4 | NS | х | х | х | х | х | х | х | 9 | 11 |
| 31 | 8 | Alex Mancano | 22 | 140 | 2 | х | х | х | х | х | 11 | 11 | х | х | х | х |
| 32 | 43 | Michael Herbert | 20 | 142 | 2 | 3 | NF | х | 5 | NF | х | х | х | х | 0 | 12 |
| 33 | 44 | Anand Ramachandran | 17 | 145 | 3 | 0 | 5 | 2 | х | х | 10 | NS | х | х | 0 | DNS |
| 34 | 123 | Alex Torrenegra | 16 | 146 | 1 | 6 | 10 | х | х | х | х | х | х | х | х | х |
| 35 | 99 | lan Epstein | 16 | 146 | 0 | 2 | 7 | 7 | х | х | х | х | х | х | х | х |
| 36 | 14 | Keira Howard | 15 | 147 | 1 | х | х | х | 1 | 4 | х | 10 | х | х | х | х |
| 37 | 68 | John Stuart | 15 | 147 | 0 | х | х | 4 | х | х | х | х | 0 | 0 | 6 | 5 |
| 38 | 03 | Leeson Grant | 14 | 148 | 1 | х | х | х | х | х | 14 | NS | х | х | х | х |
| 39 | 92 | David McCoy | 13 | 149 | 1 | 0 | 1 | х | 0 | 8 | 4 | NF | 0 | NS | 0 | NS |
| 40 | 24 | Jayceton Lapid | 13 | 149 | 0 | х | х | х | х | х | х | х | х | NF | NS | 13 |
| 41 | 37 | Mark Lenney | 13 | 149 | 0 | х | х | х | х | х | х | х | х | х | 3 | 10 |
| 42 | 55 | Aravind Ramachandran | 13 | 149 | 0 | 0 | 0 | 0 | х | х | 9 | NS | х | х | 4 | 0 |
| 43 | 137 | Martin Tagliavini | 10 | 152 | 3 | х | х | х | х | х | х | х | 0 | 10 | х | х |
| 44 | 72 | Michael Neumeyer | 9 | 153 | 1 | х | х | 9 | х | х | х | х | х | х | х | х |
| 45 | 03 | Jim Wickersham | 7 | 155 | 2 | х | х | х | 2 | 5 | х | х | х | х | 0 | 0 |
| 46 | 49 | Joel Odelson | 6 | 156 | 1 | х | х | х | х | х | 6 | NS | х | х | х | х |
| 47 | 88 | Michael Chang | 5 | 157 | 1 | х | х | х | х | х | х | х | х | х | 1 | 4 |
| 48 | 132 | Fabrice Gallez | 4 | 158 | 1 | 1 | 3 | х | х | х | х | х | 0 | 0 | х | х |
| 49 | 8 | Kenny Harvey | 3 | 159 | 1 | х | х | х | х | х | х | х | х | х | 0 | 3 |
| 50 | 0 | Suzanne Cobos | 2 | 160 | 1 | х | х | х | х | х | х | х | 1 | 1 | х | х |
| 51 | 42 | Keith Nilsson | 2 | 160 | 0 | х | х | х | х | х | х | х | х | х | 0 | 2 |
| 52 | 51 | Eric Fulkerson | 1 | 161 | 1 | х | х | 1 | х | х | х | х | х | х | х | х |
| 53 | 09 | Christoph Fritsch | 0 | 162 | 1 | х | х | х | х | х | х | х | х | х | х | NF |
| 54 | 73 | Craig Yates | 0 | 162 | 0 | x | х | х | х | х | х | х | NF | NS | х | х |
| 55 | 20 | Matthew Murfitt | 0 | 162 | 0 | х | х | х | х | х | х | х | | NS | х | х |
| | | | | | | + | - | | | — | | \vdash | | \vdash | - | \rightarrow |

| | | | | | | | | | | | _ | | | _ | | _ |
|----|-----|-------------------|---|-----|---|---|---|---|----|----|---|---|---|---|---|---|
| 56 | 05 | Alberto Goncalves | 0 | 162 | 0 | х | х | х | NF | NS | х | Х | х | х | х | х |
| 57 | 4 | Scott Howard | 0 | 162 | 0 | х | х | х | х | х | х | х | х | 0 | х | х |
| 58 | 176 | Steve Wolfe | 0 | 162 | 0 | х | х | х | х | х | х | х | х | 0 | х | х |
| 59 | 44 | Tim Gregorio | 0 | 162 | 0 | х | х | х | х | х | х | х | 0 | 0 | х | х |
| 60 | 114 | David Humphreys | 0 | 162 | 0 | х | х | х | х | х | х | х | 0 | х | х | х |
| 61 | 18 | Keith Korth | 0 | 162 | 0 | х | х | х | х | х | х | х | 0 | 0 | х | х |
| 62 | 81 | Michael Dunsford | 0 | 162 | 0 | х | х | х | х | х | х | х | х | х | 0 | 0 |
| 63 | 168 | Frances Yankie | 0 | 162 | 0 | х | х | х | х | х | х | х | 0 | 0 | 0 | 0 |
| 64 | 154 | Louis Frizzell | 0 | 162 | 0 | х | х | х | х | х | х | х | 0 | 0 | 0 | 0 |
| | | | | | | | | | | | | | | | | |

Event Legend

| #1 | 2/25/2023 | SFR Championship Series 1-2 | #7 | 6/4/2023 | SFR Championship Series Regionals 7-8 |
|----|-----------|---------------------------------------|-----|-----------|---|
| #2 | 2/26/2023 | SFR Championship Series 1-2 | #8 | 7/29/2023 | SFR Championship Series Regionals 11-12 |
| #3 | 3/18/2023 | SFR Championship Series 3-4 | #9 | 7/30/2023 | SFR Championship Series Regionals 11-12 |
| #4 | 4/15/2023 | SFR Championship Series 5-6 | #10 | 9/2/2023 | SFR Championship Series Regionals 13-14 |
| #5 | 4/16/2023 | SFR Championship Series 5-6 | #11 | 9/3/2023 | SFR Championship Series Regionals 13-14 |
| #6 | 6/3/2023 | SFR Championship Series Regionals 7-8 | | | |

Printed:: 9/3/2023 4:35:41 PM

Championship Standings of SMX SFR Point Standings 2023

SMX SFR Point Standings 2023

2023

| | | | | | | <u>#1</u> | #2 | #3 | #4 | _#O | #0 | #/ | #10 | #9 | #10 |
|-----|-----|-------------------|-------|------|-----|-----------|----|----|----|-----|----|----|-----|----|-----|
| Pos | No. | Name | Total | Diff | Gap | Ra | Ra | Ra | Ra | Ra | Ra | Ra | Ra | Ra | Ra |
| 1 | 72 | Michael Neumeyer | 109 | 0 | 0 | 25 | NS | х | х | 16 | 14 | 25 | NF | 14 | 15 |
| 2 | 111 | Patrick Drinkwine | 95 | 14 | 14 | х | х | х | х | 12 | 11 | 21 | 25 | 13 | 13 |
| 3 | 66 | Wyatt Couch | 91 | 18 | 4 | х | х | х | х | 25 | 16 | х | х | 25 | 25 |
| 4 | 25 | Dave Tooker | 83 | 26 | 8 | х | х | х | х | 21 | 25 | х | х | 21 | 16 |
| 5 | 10 | Wesley Molino | 58 | 51 | 25 | х | х | х | х | 15 | 13 | х | х | 18 | 12 |
| 6 | 116 | Ryan Gutile | 54 | 55 | 4 | х | х | х | х | 13 | 12 | х | х | 15 | 14 |
| 7 | 21 | Keith Korth | 50 | 59 | 4 | х | х | 25 | 25 | х | х | х | х | х | х |
| 8 | 144 | Uthman Alaoui | 33 | 76 | 17 | х | х | х | х | NF | NS | х | х | 12 | 21 |
| 9 | 2 | Jared Korth | 10 | 99 | 23 | х | х | х | х | NF | 10 | х | х | х | х |
| 10 | 94 | Lawrence Murdter | 0 | 109 | 10 | NS | NS | х | х | х | х | х | х | х | х |
| | | | | | | | | | | | | | | | |

Event Legend

| #1 | 2/25/2023 | SFR Championship Series 1-2 | #6 | 4/16/2023 | SFR Championship Series 5-6 |
|----|-----------|-----------------------------|-----------|-----------|---|
| #2 | 2/26/2023 | SFR Championship Series 1-2 | #7 | 7/29/2023 | SFR Championship Series Regionals 11-12 |
| #3 | 3/18/2023 | SFR Championship Series 3-4 | #8 | 7/30/2023 | SFR Championship Series Regionals 11-12 |
| #4 | 3/19/2023 | SFR Championship Series 3-4 | #9 | 9/2/2023 | SFR Championship Series Regionals 13-14 |
| #5 | 4/15/2023 | SFR Championship Series 5-6 | #10 | 9/3/2023 | SFR Championship Series Regionals 13-14 |

Championship Standings of SSM SFR Point Standings 2023 Printed:: 9/3/2023 4:35:41 PM

SSM SFR Point Standings 2023

2023

#1 #2 #3 #4 #5 #6 #7 #8 #9 #10 #11

| Pos | No. | Name | Total | Diff | Gap | Ra |
|-----|-----|----------------------|------------|------|-----|----|----|----|----|----|----|----|----|----|----|----|
| 1 | 195 | Daniel Kulas | 199 | 0 | 0 | 18 | 21 | 12 | 21 | 21 | 18 | 15 | 13 | 18 | 21 | 21 |
| 2 | 155 | Nuno Goncalves Pedro | 191 | 8 | 8 | 17 | 17 | 18 | 17 | 17 | 17 | 16 | 18 | 21 | 18 | 15 |
| 3 | 78 | Steve Whitaker | 160 | 39 | 31 | 21 | 18 | х | 25 | 18 | х | х | 21 | 25 | 16 | 16 |
| 4 | 91 | Michael Cheney | 146 | 53 | 14 | х | х | 17 | 16 | 16 | 15 | 17 | 17 | 16 | 15 | 17 |
| 5 | 16 | Malon Brown | 127 | 72 | 19 | х | х | х | х | х | 21 | 21 | 25 | 17 | 25 | 18 |
| 6 | 41 | David Samuel | 98 | 101 | 29 | 12 | 15 | 14 | х | х | 14 | 14 | 15 | 14 | х | х |
| 7 | 33 | Matthew Singler | 7 5 | 124 | 23 | х | х | 25 | х | х | 25 | 25 | х | х | х | х |
| 8 | 97 | Kenny Harvey | 56 | 143 | 19 | х | х | 13 | 18 | 25 | х | х | х | х | х | х |
| 9 | 66 | Caitlyn Singler | 55 | 144 | 1 | х | х | 21 | х | х | 16 | 18 | х | х | х | х |
| 10 | 76 | Andy Goldberg | 53 | 146 | 2 | х | х | х | х | х | 13 | 13 | 14 | 13 | х | х |
| 11 | 115 | Taz Oka | 50 | 149 | 3 | 25 | 25 | х | х | х | х | х | NS | NS | х | х |
| 12 | 31 | Gregory Martin | 46 | 153 | 4 | х | х | 16 | 15 | 15 | х | х | х | х | х | х |
| 13 | 97 | David Swig | 42 | 157 | 4 | х | х | х | х | х | х | х | х | х | 17 | 25 |
| 14 | 98 | Vaclav Harvey | 41 | 158 | 1 | x | х | 15 | 14 | 12 | х | х | х | х | х | х |
| 15 | 66 | Douglas Alvis | 32 | 167 | 9 | 16 | 16 | х | х | х | х | х | х | х | х | х |
| 16 | 98 | Greg Powell | 15 | 184 | 17 | 15 | NS | х | х | х | х | х | х | х | х | х |
| 17 | 80 | Andrew Wozencrott | 14 | 185 | 1 | 14 | NS | х | х | х | х | х | х | х | х | х |
| 18 | 76 | Behram Soonawala | 13 | 186 | 1 | 13 | NS | х | х | х | х | х | х | х | х | х |
| 19 | 15 | Matthew Wyatt | 13 | 186 | 0 | х | х | х | х | 13 | х | х | х | х | х | х |
| | | | | | | | | | | | | | | | | |

| | | Event Legend | | | |
|----|-----------|---------------------------------------|-----|-----------|---|
| #1 | 2/25/2023 | SFR Championship Series 1-2 | #7 | 6/4/2023 | SFR Championship Series Regionals 7-8 |
| #2 | 2/26/2023 | SFR Championship Series 1-2 | #8 | 7/29/2023 | SFR Championship Series Regionals 11-12 |
| #3 | 3/18/2023 | SFR Championship Series 3-4 | #9 | 7/30/2023 | SFR Championship Series Regionals 11-12 |
| #4 | 4/15/2023 | SFR Championship Series 5-6 | #10 | 9/2/2023 | SFR Championship Series Regionals 13-14 |
| #5 | 4/16/2023 | SFR Championship Series 5-6 | #11 | 9/3/2023 | SFR Championship Series Regionals 13-14 |
| #6 | 6/3/2023 | SFR Championship Series Regionals 7-8 | | | |

2023 Election Regional Executive and Board of Directors

It is that time of the year again where the membership has a chance to decide on the leadership of the club. This year we have two people running for the Regional Executive Position and we have seven people running for the three Board of Directors position. Voting starts on October 18th and ends on November 14th. Results will be announced at the annual meeting which will be held via zoom on November 18th at 1:00.

There are two ways to vote. One will be a link via Motorsportreg. The link will be send to all region members' email accounts. The other will be a paper ballot which is available from the San Francisco Region of the SCCA office. Call them (888-995-7222) and a paper ballot will be sent to you.

Regional Executive

(vote for one)

- Tim Sullivan
- John MacIntyre

Board of Directors

(vote for three)

- Alberto Goncalves Jeremy Cuthbertson Joe Montana
- Bruce Richardson Greg Hoff Linda Rogaski John MacIntyre

Board of Directors

vote for three

Candidate Statement.

ALBERTO GONCALVES



Hi. My name is Alberto Goncalves. I am a problem solving, get things done kinda guy. I want to apply these skills and energy as a Board member to help the SFR achieve its goals and improve our offerings to drivers, volunteers and workers.

I have been a member of the SFR since I got licensed in 2011. Myself and other Class of 2011 graduates refer to licensing school as a life changing experience. We were

introduced to an organization where we made true lifelong friends over a shared passion of racing and cars. I have volunteered for various race schools over the years and recruited coaches. As far as racing goes, I race and maintain a Spec Miata that I built from a basket case of a car. I'm very much a budget-oriented racer. Prior to SFR, I autocross'ed in southern California and on the east coast where I grew up and briefly raced karts.

Professionally, I am a product manager and have worked for various tech companies and financials and owned my own small business. As a product manager, I listen to my customers to understand the problems they face. Then I lead a team of engineers, legal, finance, marketing, and support to design a solution and deliver the product / solutions to market. One of the key points here is that by understanding the problems, you can craft a solution that fixes the problem – as opposed to jumping to conclusions and working on a solution that doesn't address the problem.

I want to apply these same principles of listening to SFR's community (the customers) to have a two-way, transparent dialogue to understand, prioritize and focus the region's priorities. My own sense of priorities from my perspective as a driver and member include:

- Keeping event costs competitive while maintaining solvency
- Improved communications / transparency
- Taking care of workers and volunteers
- Keep the racing experience competitive with other organizations (i.e., the product people pay for)
- Use my tech skills to modernize communications, keep the website updated, implement surveys for feedback and whatever else the region may need
- Outreach to SFR members to are willing to provide specialized expertise or time to help solve a problem on an ad-hoc basis (law, tech, marketing)

Pet project - I would also like to recruit other racers to implement an ongoing educational and mentoring program so rookies can get up to speed quicker and help to retain these new members.

If you elect me, I will work diligently to achieve the SFR's goals and improve what I can. Thanks for your consideration.



Hi, I'm Linda Rogaski. Many of you road racers know me from registration and auto-xers from a few years back when Jim was an avid auto-xer. I am a dedicated 40 plus year member of San Francisco Region. I'd like to see 2024 be a year of excitement and fun with only a minor challenge

As a returning board member I will focus on:

- Worker Recruitment and Retention we need to build our volunteer base. This allows us to put on regional road racing events for less cost. Our volunteers not only support our regional events, they also support the PRO events - this is what helps us keep the costs down, without their support we would have fewer events at a higher cost. The inclusion of the SAE students is a great start let's encourage more inclusion of high school and community college students interested in cars to join us. Make sure and thank a volunteer when you see them.
- Building Participation is a goal we should all be focused on. HPDE is a great program to incorporate into our road racing schedule. We need racers in all venues to see SFR SCCA as the ultimate place to race. The more racers the more fun!

- Keeping costs as low as possible for competitors we need to make sure our costs are competitive. Two of the tracks we road race at are very expensive, maintaining our equipment is expensive. We need to build our driver attendance, both in road racing and auto-x, not only is that more fun for the competitors but it helps keep costs down. Including groups such as MX5 and Cross Flow Cup in road racing events has helped build participation and exposed more drivers to the fun events we offer.
- Encourage more interaction between auto-xers and road racers. Many of our auto-xers also road race and vice versa. We need to make sure that we encourage our auto-xers to continue their fun by helping support all events and give everyone an opportunity to see how the other half plays (or races.)
- Build and encourage teams to work on Region challenges having teams made up of competitors and volunteers working together to address some of our challenges is the best way to overcome those challenges and build teamwork. And I think this will make us a more successful region.
- Making events fun!

Let's do this together. A few members cannot make this happen all of us need to be working together to have safe fun events. Please vote for me.

Candidate Statement.

JOE MONTANA

Over the past couple of years, the club has gone through several challenging issues, some of which we are still working on today. We have implemented several new programs, one being most important, the recruitment of NEW VOLUNTEERS. Every Specialty could surely use additional volunteers.

At present, we are trying everything possible to attract new people, and we could surely use your input.

One of my main concerns and it has been since you elected me to serve on your board is that although the SCCA is a CLUB, it is also a BUSINESS. Unfortunately, in my opinion, it isn't being run like one. This NEEDS to change. Here are my feelings: We have a CLUB with seven (7) elected Board of Directors with seven different opinions on just about everything. We are making decisions all the time that effect the membership, WITHOUT asking for input from those very members who elected us. Most of the issues that the board is faced with are simple and easily dealt with. There are some issues that come up that, in my opinion, should be brought before the membership for your input and discussion. To date, that is not

happening. I plan to change that.

When the time comes to cast your ballot for those who you want to serve on your board, don't vote for the best looking, the most outgoing, the best dresser, the best looking car, cast your ballot for a person who TRULY has the memberships best interest in mind. If I am elected, I promise I will do all I can to make sure the San Francisco Region of the Sports Car Club of America is moving forward in a positive and profitable direction.

Thank you for your support,

Joe Montana #88



Candidate Statement.

BRUCE RICHARDSON



As a driver and volunteer, my goal as a board member is to improve the volunteer experience and reduce race entrance fees by increasing car count and lowering expenses. As an Emergency Crew volunteer, I have received feedback on how to improve the volunteer experience. To increase car count, I would work to promote the SFRSCCA, reduce the number of events on key holidays, coordinate with other regions

to not overlap with their races, and request feedback from volunteers and drivers. To increase volunteer participation and car count, I would start promoting the club: I would have a booth at car shows, pro events, improve social media coverage, and work to get TV coverage. I would also work to promote driver school like I did by getting the Everyday Driver series on TV and YouTube: https://www.youtube.com/watch?v=hD3bJKjLeLY.

I grew up with a love of cars and racing. I started building go-karts and minibikes as a kid and worked on various vehicles in high school. After high school, I went to CAL and graduated with a mechanical engineering degree. After college, I went to work in high tech and put off any racing ambitions. I got married and started a family. I was blessed with two great kids. In 2007 I started a biotech business in my garage and grew the company about 30% per year, employing almost 100 people. 2016, I sold the biotech business and started AccelRaceTek with my son Perry. Perry owns/runs the race business now, and I just race the #32 SRF and volunteer on the emergency crew. I am currently on the Board of ThunderHill and am on the SCCA EV rules team.

The SFR SCCA is a great organization with a great future. With my strong business experience, technical knowledge, and leadership background, I can lead this organization to make it even better. I would appreciate your support in electing me to the Board of Directors. I will be a representative who listens, works with and speaks for you.



I am asking for your vote for election to the SF region SCCA Board. I have watched real politicians for years and know what it takes to be elected: tell you what you want to hear no matter whether it is possible or not. So, my platform is: to cut entry fees in half, more track time, make the volunteer jobs less work and more fun, and provide enough support so volunteers come out. Did I pander to everyone?

For those of you who don't realize I'm joking, the reality is the club appears to be on the wrong

path. I've only been a member for 13 years but just over that short period, entry costs are up, participation is down, the club's financial situation over the long term is unclear and, of course, our volunteers are struggling. There is no one magic bullet that will fix these issues, and no one has done anything nefarious. I am not an advocate for major changes all at once, but I do believe in "adapt or die". We need to try new things that may or may not work out and toward that end, we need fresh ideas. Not just mine, everyone has an opinion which needs to be considered.

We live in the best area in the world with so many opportunities. The problem is, there is competition for entertainment time and dollars. Combined with the ability to buy a \$200K Porsche and be the fastest guy at HOD without knowing how to drive, our club is under attack from a lot of different directions.

We need to figure out how to increase participation (more entries solve a lot of financial problems). Marketing would be my initial thought, maybe a professional social media person who can frequently post. There is no excuse for every local auto related social media site NOT to be getting regular information from us. We need to market our drivers' school more because we constantly need new bodies: the average drivers school attendee races for 2.5 years before dropping out. (I just made up that statistic, but it sounds good). There were a lot of SCCA drivers at the Monterey Reunion talking to people about racing. They should have Club supplied flyers or business cards about our drivers' school to hand out. It can be tough for some people to break into a club situation. We should have a point of contact and host for people interested in our club that don't know any current members.

We need to clean up driving to reduce car damage. I hate to advocate bad news, but I would suggest serious penalties for body contact, especially if the person behind gains position. In other words: don't even think about that sketchy pass. Yes, I know I am (used to be?) one of the worst offenders but that means I know of what I speak! Suggestion: if there is body contact the person who gained position is PRESUMED to be at fault and THEY need to prove otherwise. That would make things easier on the stewards. Another suggestion is no improving grid position until through T2 at Sonoma and Laguna and T1 at Thunderhill. Usually the start problems are caused by the guys trying to win the race in the first turn.

We have the greatest volunteers imaginable. But they are under pressure from increasing costs they have to bear and the need for new people as they retire or move on. Can we make it easier for continued participation? But there is also a need to attract new volunteers. The San Jose State SAE program is a great start. Maybe more emphasis on the social aspects of volunteering? I need to find out why volunteers participate and expand on that. With pro support, most racers don't think about the fact the volunteers are attending a lot more events than drivers and, speaking for myself, just our races are a lot of time. I'm going to speak against my own candidacy by saying the volunteers need a voice at the table. I would be honored to represent them, even though a driver. I worked Grid for a few races. It's tough to volunteer and race, even as an arrive and drive participant, but we really need to get drivers to help out. That may be a future solution to staffing and why I made inroads to the best crew: Grid. (Heh-heh, just got a dozen votes there.) But also, because drivers will see how fun it is to get to know the volunteers and hang out. I know people have said great things about other crews. It needs to be pounded into everyone's heads that without our volunteers, we are not a club we are NASA.

To sum up - many of our incremental changes will involve the volunteers and their "jobs" as well as cleaning up racing. We need more participation to solve financial issues, but also need to address financial reporting (I have investigated it and there is a lot of room for improvement) and resulting decisions. And, of course, reduce costs. Probably not entry fees, but how about participation perks? One idea I floated is if you do the first 14 events you get some sort of deal at the last Thunderhill race. How about doing some joint events with Oregon and Cal Club? The best Miata drivers are in Oregon and Cal Club always has great Spec Racer competition. What about the other groups? Where do we draw more participation? We want to continue to encourage formula car organizations to show up. I hope we are doing something for Peter West and his Formula Continental group. They got hosed at Laguna but keep coming back.

About me. I went to Drivers' School just to try wheel to wheel after 10 years of HPDE. I had no intention of participating to the extent I do but was hooked after the first race. I started in Sealed Spec Miata with Larry Oka and have remained with him since. I also branched out into Spec Racer Ford only because the people in the group were so welcoming, and Cerini. I know many of you think I'm a chatterbox. I'm actually pretty shy, which is why I don't work the room at the socials, not that I'm a snob. But I do like to talk about racing, this club, and want to leave it in a better state when I am done racing. If I can help, I would love to. I have a degree in business and have operated my own real estate investment and management company for 40 years. I have not worked in organizations with hundreds of employees but in my business the buck stops at my desk and I have a lot of experience solving problems (seems like that's all I do). Above all else, I am a team player. Thank you for your consideration.

Candidate Statement -





I have worked in the performance car and racing industry for over twenty years. Seven of those years I have owned and operated my own successful race car shop in the San Francisco Region. Over the years I have had ideas that could help improve and grow the region so I've decided to run again for a board seat. I want to better understand how the region is operated, and be able to come up with ways to help cut

costs for members and racers. I can help the board be more transparent with the members, find a way for the members voices to be heard, and have more input into the region sustaining itself and growing. I want to find ways to attract new members who will race with SFR for years to come. For example, finding other ways to advertise at local events (car shows, pro races, etc.) to grow awareness of the region. I look forward to your support! Please come on by DIG Motorsports shop at the last race of the year to hear ideas and answer any questions.



As an active member of the San Francisco Region SCCA Board of Directors I am here to serve you. Being your elected representative, my purpose is to listen to our members inputs, advice, feedback, and comments so your board can make positive change. Many times, I can be found directly engaging with members to solicit their concerns for inclusion at our monthly Board meetings.

Success is driven by consistency! For our region to achieve growth across all venues,

programs, and platforms, re-electing me is key. Passion for our sport has pushed me to take a lead role as Liaison for Volunteer and Membership recruitment. Especially focused on our Emergency Crew I have taken an active role in Fire & Rescue, Medical and Course Marshall programs becoming rewarded with regional licensing and numerous new volunteers this past year.



Volunteer work is an essential service I feel strongly about. From a board level perspective,

I have had the opportunity to become involved, report findings and take actions that has created positive change. Observing issues firsthand has permitted me the ability to deliver genuine impactful corrective action regarding equipment preparation and procedural roadblocks preventing us from responding swiftly to on-track incidents. My continued perseverance towards SCCA improvement is a responsibility and promise I take seriously. Your vote validates my direct-action initiatives to increase safety.

For our members a race weekend starts with Registration and Load-In. Training as a Registrar allowed me to achieve a regional license where I have identified solutions we can easily implement for a smoother start. Load-In process improvements need to expedite operations and reduce confusion. Working with our Paddock Marshall and team we have begun to create new procedures that reduce these negative factors for our member's benefit. Desiring to understand communications between SCCA flaggers and drivers during events I took action to receive certification for F&C this past year. Acquiring instruction and license on F&C, I stand ready to serve.



Not to be limited, we are more than a Region, we are a Western Conference. I have taken proactive steps - working with the National office, SoCal, Pacific and Oregon Regions - to create exciting new racing venues such as this year's Western Shootout Hoosier Super Tour at Thunderhill. Future coordination is occurring now to bring the Majors to SFR

SCCA again, build a Western Runoff event and championship

series. The most valuable aspect being to increase participation numbers; both within region and out-of-region.



My commitment to SFR SCCA continues to expand with every member's communication. Listening to the growing concerns voiced against the regions current direction it is necessary I continue to fight for our interests. Members want to have their opinions heard, and importantly acted upon. We empower Board members to take responsibility as elected representatives. Our continued conversations are the path forward for your involvement to help me work harder for everyone. You are being heard!

Re-appointment to the SFR SCCA BoD is essential for the continued progress I have started. To achieve our region's growth and prosperity goals no one is more dedicated to fighting for the Club. Select, John MacIntyre, as the current board member and driver, battling on your behalf. Thank you!



Regional Executive

Candidate Statement.

TIM SULLIVAN







Well, it's that time of year again. Elections for the Board of Directors. Once again, I will be putting my hat in the ring for the role of Regional Executive of the San Francisco Region of SCCA. It is the only position that is voted on every year.

This year has been a challenge, due to weather issues, as well as a lastminute cancellation of a Laguna Seca event. We have also had other issues as well, including short staffing and rising costs for all our events.

As a Volunteer organization, this can take a toll on all of our Volunteer Race officials. Over the last several years I have implemented several programs to help offset costs to the Volunteers. These have included subsidized hotels in Monterey as well as revamping the VIP program from 2 points per day to 20. The worker appreciation fund has also benefited. Every driver entry now pays a minimum of \$5 to the fund per race. Previously, the threshold was nothing (My apologies to those drivers who initially complained about this).

Without Volunteers, we would not be racing. Without Drivers, the same outcome would occur. Unlike 50 years ago, we are not the only game in town. We now have HPDE groups, Enduro groups, and competitors such as NASA all competing for the same audience and entry list. Many of these groups do it on a budget that allows for lower prices. Some do it with minimal staff. The San Francisco Region and SCCA, take pride in being able to put forth a professional event. Drivers depend on it! Some of our Volunteer staff have been with us for 50+ years. It is natural that we will lose members. As I talk to older members, this has been a topic since the 70's. How to draw younger folks to our ranks, given the change in society over the last 50 years. We have had some success with the energetic SAE students from San Jose State. We have had some success in other specialties as well. Make no mistake, Volunteers pay to be with us at events. I am quite aware of this, as many travel long distances, pay out of their own pockets for gas/lodging/meals, as well as some taking time off from their own jobs to make sure they can participate in our events. Those that can't stay in hotels sleep on trailer floors or tents. It is a labor of love and passion that keeps them coming back. For all Volunteers, I have and always will have your back. Without you we wouldn't be able to have the Club that we are all a part of.

For our Drivers, I want to "Thank You" for sticking with the SFR SCCA. You have many choices out there, and I have strived, along with the Board, to make this "the place to race". Despite rising costs for darn near everything, we haven't raised our fees in several years. Our entries have started to climb, and we must continue to build upon that. If it goes the other way, it won't be good. All our race groups, whether we have 6 or 7, depending on turn out, have been increasing in recent years. This is in large part to our outreach to groups such as Telo Stewart and Brent Morgan's Formula cars in Group 1, Peter

Wests group of FC cars in Group 4, the MX5 cars, as well as the Cross Flow cup series. We are fortunate to have three of the best tracks in the Nation. Unfortunately, they are also the most expensive. It is a hard, cold fact. Insurance costs have jumped almost 30% this past year as well. It would be foolish to promise that I will lower costs. Anyone candidate who claims they can do that is not realistic. I can commit to keeping costs in line and that we won't raise fees next year. One of the highlights of this past year was that I worked with the Properties Board (who the RE selects each year) to increase our dividend on our main asset, Thunderhill, by 5 times the old amount we were previously receiving. Thunderhill is our biggest asset. There may come a day, if we are priced out of Sonoma and Laguna, that that is where we will be racing all the time. I will strive, and always have, to ensure we always have a place to race!

Moving forward to the future, we need to expand on the momentum we have started. Our social media presence has been expanded. Peter Phung has spearheaded this and hopefully will continue to do this. Our retention of Volunteers, as well as recruiting of new folks needs to continue. Outreach to other racing groups that can run with us must continue. Containing costs, as always, needs to remain a priority. Communication between the Board and membership needs to continue to move in a positive direction. As I have done many times, I will invite anyone who has an issue or concern to voice it at a scheduled Board meeting. I am open to all ideas that make sense. I am also accessible to everyone, and will continue to be, by phone or email.

Most Clubs have an 80/20 participation level. 20% of the members are actively involved, 80% are not. I would like to see that change. As I often bike around the paddock, I always get ideas, comments, and feedback. It's the only way to get a pulse for the Club. SFR SCCA is a Club. We all need to remember that. I know my competition wants to create committees, subcommittees, agenda, etc. This is all well and good. Sounds impressive. We are already doing a lot of these things, if not all. I want to continue to improve the State of the Club. In a nutshell: Continuity versus Chaos. Six months as an appointed member of the Board does not give one the background to take on, as it has been described by a National SCCA Director, as the hardest job in SCCA nationwide: The Regional Executive of the San Francisco Region. I humbly ask for your vote to continue the work myself and colleagues have worked hard to achieve, to further the progress we have made and keep the Club on the right track.

Thanks for your Support! Tim



San Francisco Region requires a course correction. Critical to our future success is new leadership with a clear executable vision. As a current Board member, we are here to take correct action and deliver for our Clubs benefit. With an inside view I have identified several areas of urgent concern precluding us from this mission.

Having strong business experience, technical knowledge, and a leadership background, I can drive this organization to the change required. One RE,

nor six Board members alone will not be able to create the level of change essential for regional prosperity. To achieve profitability across all platforms, running the region as a business where every member has a participant role necessitates altering our current track.

A vote for my platform bolsters fiscal responsibility via constructive financial analysis, advanced planning, concise reporting, more frequent presentation, and accountability. In every way our monetary resources shall be optimized. Delegation being a key component, I support using Sub-Committee's, Liaisons, Ambassadors, member interaction to scrutinize, review, and make recommendations for progress.

Fundamental to my platform is group planning, preparation, and event activity management. Improved coordination by and between all levels is imperative to further accelerate Club stability. Each department and individual shall be a visible facilitator, enacting cost efficiency measures to build a better, more economical business model.

Change is required. My Interactions with SCCA Representatives and members are that everyone wants to have an active role in our success. Communication and integrity, however, has been a repeated concern preventing growth. Timely communication channels must be extended throughout the organization for proficient action resolution.

Critical attention will be directed to enhancing recruitment efforts. Vital volunteers are required for all essential service categories at SCCA. Our shared passion for SCCA Roading Racing joins us. However, due to decreased participation numbers Member appeals are rising as the cumulative fiscal effects increase. We should not only look within SCCA for recruitment, but intensify outreach programs to rebuild membership numbers.

Actions will be taken to promote our Region. Positive social media interactions to direct marketing campaigns allows us to express our excitement for competition racing. In so doing, we can captivate a larger audience leading to membership expansion with San Francisco Region SCCA.

Members are demanding progress be made now for a renewed positive valuation of our core assets. Collective and decisive effort will be pivotal towards achieving these goals. Your vote counts!

My Action Platform:

- 1. Fiscal Responsibility
 - a. Plan, Do, Check & Act
- 2. Authority Delegation
 - a. Sub-Committees More member involvement
 - b. Liaisons Direct Action Communicators to / from Board
 - c. Ambassadors Project Management link to community
 - i. Recruitment In-reach, Out-reach, Pro race events (10'x10' booth), Advertising
 - ii. Volunteers Members, Family, Students, Drivers, Prep Shops
 - iii. Social Media express our passion to attract new participants, excite audience
- 3. Transparency & Visibility
 - a. Open books Planning; Pre & Post Event Analysis
 - b. Reports Statement of Non-profit status bi-annually
 - c. Meetings increase width, breadth, and frequency across organization
- 4. Efficiency Improvement
 - a. Communication Members, Drivers, Volunteers, Chiefs & Public
 - b. Accountability Action oriented; proactive cost improvement focus
 - c. Valuation Better use of funds to benefit Club, set a course for financial stability, strength, and growth into future

SFR Solo II I

Round 11

Ninety-four drivers came out to Crows Landing for Round 11 of the Solo II Championship Series by the SCCA's SFR region on October 7, 2023. Cody Mountjoy and Ed Runnion co-chaired the event, with the course designed by Adam Tarnoff.

Micheal Lella and Dennis Losher finished first and second, respectively, in the Modifieds class in a 2023 ARSV A Mod.

The Novice class was led by Owen Bullock in a '90 Mazda Miata. Mark Fairchilds took second in a '16 Audi A3 2.0T Quattro. Noah Sulzberg finished third in a '15 Mini Cooper Hardtop. The rest of the Novice class included Thiago Pinto de Lima, Kevin Kirschman, Ilya Novitskiy, Russell Hebert, Steve Pettigrew, Donald Wright, John Osgood, Don Robert Pornaras, Jennifer Wang and Alexander Hsu.

Tom Exley, in a '87 Mazda RX7, took the top spot in the Preps class. Lisa and Eric Gnesa took second and third, respectively, in a '09 Porsche Cayman S. James Laeno and Derek Boyd rounded out the rest of the Preps class.

Monty Pack finished in first place in S1 in a '18 Porsche GT3. Boris Elpiner took second place in a '18 Porsche 718 Cayman GTS.

Maggie Elorza, in a '21 GR Supra 3.0, took the top podium position in S2. Gary Fazekas, in a '22 Ford Mustang took second, while Jose Fait finished in third place in a '06 BMW Z4 M roadster. Michael Daboll rounded out the rest of S2.

The S3 class was led by Craig Boyle in a '94 Miata R. Sandra Gartner, in a 2003 Miata, finished in second place, with Daniel Erigero taking third in a '99 BMW Z3 2.3 roadster. Levon Samvelyan rounded out the rest of S3.

James Rowney, in a '22 Volkswagen GTI, took first place in S4. Al Anderson took second in a '16 GTI. Kristen Barnes ran uncontested in S4L in a '13 Mini Cooper Coupe.

Taylor Wargo led the SMP class in a '16 Cayman GT4.. Matt Ales took second in a '11 BMW M3, while Isaac Acks finished in third place in a '06 Mitsubishi Lancer Evolution. The rest of SMP included Steve Forshay, Kendra Mabie and Donald Lew.

Andrew Piernot took the top podium spot in ST2 in a '90 Miata. He was followed by Todd Winstanley in a '91 Miata, while Julie Piernot took third in a '90 Miata. Keith Bullock, Brenna Comacchio, Wyatt Taylor, Mikael Suorsa, Tristen Wu, Kevin Blincoe and Makenzie Conner rounded out the rest of ST2.

Jake Obniski, in a '07 Lotus Exige, led the XS class. Andrew Vo, in a '05 Lotus Elise, was a very close second, with Khoa Cao taking third in a '07 Honda S2000. The rest of XS included Jason Trantham, Kelly Prior, Kris Hicks and Victor Arellano.

Justin Bowen and Kurt Thorson finished in first and second place, respectively, in AS. Bowen was in a '14 Cayman S, while Thorson was in a '04 Chevrolet Corvette Z06.

DS to CAM.

John Rowe led the DS class in a '19 Honda Civic Type R. Cody Mountjoy, in a '23 GR Corolla, came in second, while Dennis Hubbard rounded out the top three in a '23 GR Corolla. The rest of DS included Eric Lam, Lloyd Feaver, Ed Runnion, Kevin Bui, Michael Scott, Ryan Nguyen and Bernhard Steihl.

Eric Martin ran uncontested in Solo Spec Coupe in a '13 Scion FRS.

Scott Mullens, in a '16 MX5, took the top spot in STR. Following close behind was Arvind Govindaraj in a '20 MX5, with Praneil Prasad taking third in a '97 BMW M3. Mark Lewis, Erik Acks, Philip Ma, Patrick Drudge, Dennis Quilantang, Rich Lee, Stephanie Medeiros, Joey Zhu, Andrew Santos and Justin Nyam rounded out the rest of STR. Connie Lu ran uncontested in STR-L in a '97 M3.

Justin and Mack Tsang finished one-two, respectively, in STU in a '06 Subaru Sti. Jimmy Au-Yeung, in a '13 Mitsubishi Lancer Evolution X, took the last podium spot. The rest of STU included Steve McLaughlin and Cameron Drudge.

Hal Dorton, in a '17 Ford Mustang GTPP, led the Classic America Muscle class. He was followed by Takeshi Yoshida in a '17 Corvette, while Greg Back finished third in a '14 Mustang GT. Leon Weinroth rounded out the rest of CAM.



John Osgood

Round 12

Round 12 of the SF Region's Solo II Championship series was attended by 109 drivers on October 8, 2023 at Crows Landing. Cody Mountjoy and Ed Runnion co-chaired the event, with the course designed by Adam Tarnoff.

Justin Bowen, behind the wheel of a 2014 Porsche Cayman S, took the top spot in AS. Nipping at his heels was Kurt Thorson in a '04 Chevrolet Corvette Z06, with Stephanie Medeiros rounding out third, also in a '04 Corvette Z06.

The DS class was led by Eric Lam in a '23 Hyundai Elantra N. Lloyd Feaver, in a '20 Ford Mustang, was a very close second, while John Rowe took third place in a '19 Honda Civic Type R. Ed Runnion, Kevin Bui and Michael Scott rounded out the rest of DS.

Eric Martin and Bill Charron finished one-two, respectively, in Solo Spec Coupe class. Martin was in a '13 Scion FRS, while Charron was in a '15 Subaru BRZ.

Barry Burr ran uncontested in SST in a '07 BMW M Coupe.

Arvind Govindaraj took the top spot in the largest class of the day in STR. He was in a '20 Mazda MX5. Mark Lewis, also in a '20 MX5, finished in second place, with Praneil Prasad rounding out third in a '97 BMW M3. The rest of STR included Erik Acks, Patrick Drudge, Philip Ma, Rich Lee, Cameron Drudge, Cody Mountjoy, Dennis Quilantang, Brandon Phillips, Ben Freedman, Joey Zhu, Coby Hartman, Ahmed Shmara, Andrew Santos, Brennan Williams, Ethan Moore and Alex M. Connie Lu ran uncontested in STR-L in a '97 M3.

Mack and Justin Tsang took first and second places, respectively, in STU in a '06 Subaru Sti. Steve McLaughlin finished in third place in a '07 Nissan 350Z, while Brant Ballantyne rounded out the rest of STU.

Adam Tarnoff finished in the top podium spot in STX in a '04 Mazda RX8. He was followed by Brian Reed in a '14 Scion FRS.

Hal Dorton continued his lead in Classic American Muscle by taking first place in his '17 Mustang GTPP. Gordon White, in a '23 Mustang GT, finished in second place, with Samuel Ruiz taking third in a '01 Chevrolet Camaro. The rest of CAM included Karl Noworyta, Leon Weinroth, Jett Sevilla, Sean Evans, Anthony Shahin, Greg Back and Roy Evans. Brenda Barnes ran uncontested in CAM-L in a '23 Mustang GT.

Scott Mullens ran uncontested in Modifieds in a '16 Porsche Cayman GT4.

Kevin Kirschman led the Novice class in a '05 M3. He was followed by Packroy Liao in a '19 Audi S5 Sportback, while T Wong rounding out third place in a '04 Mazda. The rest of the Novice class included Noah Sulzberg, John Osgood, Ian Panlilio, Anthony Ibarra, Juliana Brava, Donald Wright, Trevor Woodward, Tristan Auffarth, Tyler Gaitan, Juan Pablo Palabrica, Zach McShane and Kolten Lundholm.

Marvin Baker took the top spot in NS in a '05 Dodge Neon SRT4. Gabriel Fara-on, in a '96 Miata, finished in second place, with Demetris Wagner taking third in a '18 VW GTI. Cody Noble, Alexis Miranda and James Tallent rounded out the rest of NS.

Tom Exley, in a '87 Mazda RX7, led the Prepared class. Eric Gnesa took second place in a '09 Porsche Cayman S, while James Laeno rounded out the top three in a '90 Miata. The rest of the Prepared class included Lisa Gnesa, Derek Boyd and Darrel Lunge.

The S1 class was led by Monty Pack in a '18 Porsche GT3. Boris Elpiner finished in second place in a '18 Porsche 718 Cayman GTS.

Gary Fazekas, in a '22 Ford Mustang, took the top spot in S2. He was followed by Maggie Elorza in a '21 GR Supra 3.0, while Rich Bishop finished in third place in a '17 BMW M240ix. Jose Fait rounded out the rest of S2.

Craig Boyle took the top spot in S3 in a '94 Miata R. Sandra Gartner finished in second place in a '03 Miata, with Andy Fang came in third place in a '23 MX5 Miata RF.

Al Andersen led the S4 hot hatch class in a '16 VW Gti. Nipping at his heels was James Rowney in a '22 GTI, while Glenn Tozier took the last podium spot in a '18 Ford Fiesta ST. Thimira Jayathilake rounded out the rest of S4. Kristen Barnes ran uncontested in S4-L in a '13 Mini Cooper Coupe.

The SMP class was led by Taylor Wargo in a '16 Cayman GT4. Isaac Acks, in a '06 Mitsubishi Lancer Evo, came in second place, with Kendra Mabie taking third in a '16 Porsche GT4. The rest of SMP included Steve Forshay and Donald Lew.

Andre Piernot, in a '90 Miata, took the top spot in ST2. Todd Winstanley and Brenna Comacchio took second and third, respectively, both in '91 Miatas. Keith Bullock, Julie Piernot, Tristen Wu, Paul Matttish, Kevin Blincoe and Makenzie Conner rounded out the rest of ST2.

Khoa Cao finished in first place in the XS class in a '07 Honda S2000. Tyler Packard, in a '11 Mazda RX8, took second place, while Sergei Avedisov rounded out third place in a '07 S2000. The rest of XS included Kris Hicks.



levon-samvelyan





ALFA ROMEO 1953 1900CS Pinin Farina Berlinetta

ALFA ROMEO 1957 1900CSS Touring Coupe ALFA ROMEO 1960 Giulietta

Veloce Spider

ARNOLT 1954 MG

BENTLEY 1931 8L Sports Tourer

CHEVROLET 1965 Corvette Roadster race car

CHEVROLET 1965 Corvette Stingray Convertible

COOPER 1961 Monaco Mark III Type 61

DATSUN 1979 280ZX Turbo race car

DETOMASO 1991 Pantera 90 SI

DODGE 1996 Viper GTS Coupe

FERRARI 1959 250 GT Series I PF Coupe

PF Coupe FERRARI 1963 250 GT Lusso

FERRARI 1964 250 GT Lusso FORD 1966 GT40 MkII X-1

Roadster Continuation FORD 2005 GT FOURNIER-MACARDIER 1965

HISPANO-SUIZA 1934 J12

Barquette

JAGUAR 1963 XKE Series I Roadster

KELLISON 1960 J-4X Coupe LOLA 1968 T140 F5000 race car LOTUS 1962 Elite Series 1

MASERATI 1949 A6 1500 Coupe

MERCEDES BENZ 1957 300SL

Gullwing MERCEDES BENZ 2006 AMG

MERCEDES BENZ 2006 AMO SL55

MERCEDES BENZ 2012 SLS AMG Roadster

MG 1949 TC

Morris 1963 Traveller PORSCHE 1959 356A Convertible D

PORSCHE 1964 356SC Sunroof Coupe PORSCHE 1981 924 Carrera

PORSCHE 1981 924 Carrera GTS

PORSCHE 1989 930 Turbo Coupe

PORSCHE 1994 964 Speedster PORSCHE 1996 993 Carrera 4S SHELBY 1963 289 Cobra SIATA 1954 300BC

TRIUMPH 1973 TR6

We are always looking for interesting cars! Please contact us for more info.

FANTASY JUNCTION BRUCE TRENERY

1145 Park Avenue Emeryville, CA 94608 Phone (510) 653-7555 Fax (510) 653-9754 www.fantasyjunction.com






PHOTO GALLERY LINKS

Robert Watt

www.robertwattphoto.com

Randy Jones

www.randy-jones.smugmug.

LIST OF ADVERTISERS

EXOTIC CARS

Mercedes-Benz of Stockton

10777 Trinity Parkway Stockton 855-999-4082 www.mbofstockton.com

Fantasy Junction 1145 Park Avenue Emeryville 510-653-7555 www.fantasyjunction.com

FABRICATION

707-996-1112

McGee Motorsports 29121 Arnold Drive, Sonoma

Norman Racing Group 1221 Fourth Street, Berkley 510-525-9435

www.alfapartscatalog.com

PARTS

I/O Port Racing Supplies 14 Juniper Drive, Lafayette 800-949-5712 www.loportracing.com

Ground Control 530-677-8600 www.ground-control-store. com

RACE CAR RENTALS

AccelRaceTek.com Spec Racer Fords (669) 232-4844

Larry Oka Racing Services 11771 Foothill, Sunol 925-862-0172 cel: 925-890-3555

Lesher Motorsports LesherMotorSports.com MiataRental.com 831-240-5347

SERVICES

Sampson Racing Communications Racing Radios 866-396-7231

www.SampsonRacing.com

Frank Valente Real Estate www.FrankValente.com

Bavarian Motorsports 1025 Sinclair Frontage Road Milpitas CA 408-956-1662 www.bavarianmotorsport. net

Hartzel Automotive 510 California Avenue Sand City 831-394-6002 www.hartzelautomotive. com

Roger Kraus Racing 2896 Castro Valley Road Castro Valley 510-582-503 1 800-510-RACE (7223) 510-886-5605 www.rogerkrausracing.

AIM Tires

At Sonoma Raceway 707-938-9193 www.AIMTIRE.com

Wine Country Motorsports Sonoma Raceway 800-708-RACE west@ winecountrymotorsports. com

TRACK EXPERIENCES

WorldSpeed Motorsports www.worldspeedinc.com 707-722-3628 503-720-3290

RENTAL RACE CARS

LARRY OKA RACING SERVICES

SM, ITX, ITA Larry Oka Sunol 925-890-3555 Larryokaracing@gmail.com

DAVE HARRIMAN

San Jose SRF, SRF3 HSE Racing dave@specracer.com (408)507-1531

BULLDOG MOTORSPORTS

FE, SRF3 Jason Hohmann Modesto 209-857-8181 Bulldogmotorpsort@hotmail. com

CERINI MOTORSPORTS

SRF, SRF3 John Cerini Sonoma 707-938-3979 jcm4@pacbell.net

CSR PERFORMANCE

SRF Rick Heer Rescue 530-672-2629

LESHER MOTORSPORTS, INC

Ryan Lesher SM, SMT, ITA, ITX Salinas (831) 240-5347 info@leshermotorsports.com www.MiataRental.com

EL DORADO MOTORSPORTS

STL, ITE Mike Lock Cameron Park 831-801-6803 mikeski38@hotmail.com

ACCELRACETEK LLC

SRF, SRF3 Bruce Richardson Los Gatos (408) 499-7266 www.accelracetek.com brichardson@accelracetek.com

PORTER RACING

FF, CF, FC Neil Porter Merced 209-722-7373 neil@porterracing.com

A+ RACING

SM, ITA, ITX Al Angulo Grass Valley 530-277-6311 aracing.org

AUTO SPA RACING SERVICE

Established in 1991, celebrating 30 years in the San Francisco Region 707 938-8727 auto-spa.com

DIG Motorsports

SMG/T2 Jeremy Cuthbertson 822 North 13th st. San Jose, Ca. 95112 530-605-5150

DIETSCH WERKS

Lotus Elise, SM, Boxster S Vacaville 707-724-9250 dietschwerks.com

rob@lotusraceshop.com

OFF LINE RACING

Morgan Hill SM, ITA, ITX Ali Naimi 408-679-7143 ali@OffLineRacing.com

TED ARKEN

San Jose 408-286-5060 DSR Ted47dsr@sbcglobal.net

Miatas for Rent

Lilbit Racing Jim Hull Lilbit Racing61@gmail.com

Spec Miata SM, ITA, ITX

Edgar Lau 669-216-2668 Morgan Hill www.argmotorsports.com info.argmotorsports@gmail.

"What are your plans for 2023?

Miata Race Car Rentals

Contact Doug at 916-960-9779 dalvisgt@gmail.com or lan at 805-305-0452

THE GARAGE

Classified Advertising in The Wheel is a service provided to the membership by the SF Region. Ads are free for members. Ad should be 75 words maximum and may include a photo. Ads will run for three months, after which time they shall be removed. They may he resubmitted

Submit your ad by email to editor, Blake Tatum: wheel@sfrscca.org

OPEN WHEEL AND SPORTS RACERS

Legend Lauire Craig Champion 1964 Corvette Race Car ""For Sale! Winningest C2 Corvette in Pacific Northwest history! Records held include SCCBC, SCCC and many other Hill Climbs sanctioned events. Several of these records set by this car and Craig are still current even after 55+ years. Extremely well documented! TV videos, books, race records, signed statements, pictures and interviews.

Driven by Laurie Craig, Sir Stirling Moss, Ken Miles, Dave Lambdin and other well known historical racers

All Original except for engine short block. Has 63 "327" (original block cracked in sub zero weather) raced as a 365 Hp and still is. Street Legal, Runs and drives awesome. Qualifies for all Historical Racing Venues including Goodwood, Lime Rock, Laguna Seca and more.

Registered records with Sports Car Club of Canada. Multiple records of Road Racing, Hill climbs still exist today.. \$150K USD

dave@myoldcar.net



1973 Porsche 914-2.0 VIN 4732926909 Street legal SCCA racecar, ITE class 4.26.2003 current mileage 63095 993 Six cylinder conversion, 245 RWHP other items

- big brakes, no parking brake shifter box upgrade• two sets wheels, minilites and cookie cutter
- Some history:
- 1.6.2023 "Roselli" fluids filters air duct • 12.17.2016 "Suspension Performance" trans o'haul w/ LSD odo (?) • 2.1.2007 Install 993 in car with 59852 on car • 1.11.2007 993 engine from Los Angeles Dismantler with 23624mi • January 2001 apx purch from Brad Roberts build to SCCA ITA specs chassis
- 1.1.91 "High Performance House" HPH, Rich Bontempi, past owner Hans J, stuff, odo 10054 • 6.9.1986 Garretson Enterprises engine rebuild 98000 mi apx.

ohaul • 1991-1993 HPH Hans odo 30941

I just took it for a spin up Mt Hamilton Road. What a fun car. Hauls ass. email motobutch@gmail.com



2011 Subaru WRX

Has been extensively modified for track use and racing. Interior has been gutted. Enkei RC-G4 Sport wheels, Stoptech brakes with 2-piece rotors, Sparco seat, Short shifter, STi axles and hubs, Aluminum hood, Plexiglass windows, Tein Super Racing Spec Type N1 suspension package-coilovers, camber plates. Urethane suspension bushings. Chrome moly 10-point roll cage, Cold air intake with Cobb Tune, CSF aluminum radiator and oil cooler, Crawford oil separator, Killer B oil pan and new Hankook RS-4 tires. 30,000 miles asking \$15,000; call 530-682-6095 or email ardenoji@gmail.com



1970 Corvette that raced about 15 events in the late 1980s, mostly in the Northeast. Log numbers agree w the roll bar and VIN and pink also agree. Engine is an iron block 350. Price is \$25K, cash only. For more information text or leave a message at 559 232 5384. Car is in Madera Calif.

STREET/AUTO-X/TRACK



1959 Austin Healey. This was George Snively's 100-6 which he campaigned until the mid-sixties. (George was the founding father of Snell. Lots of pics and info online.) George heavily modified this Healey when he quit racing in the later sixties. 327 Vette motor, Richmond t10 trans, Ford 9 inch posi , disc brakes , dissasembled and updated 15 years ago. Runs & drives excellent - fast . \$50,000 . if interested, can send lots of pics. Phone if you like. 530-994-3307 or e-mail bobnruthsavy@yahoo.com. Robert Savarino

TRAILER/TOW

Have an enclosed Trailer? Want to Haul two Cars? Aluminum stacker rack (w/electric 120 V winch), Rack is fully disassembled but is in great condition, Came out of a 46' Pace Shadow GT goose neck trailer.

I believe it was a factory installation and would have cost several thousand dollars when new

Fairly certain it would also work in a similar size Hallmark trailer

Rob Fuller 510 329 2817 (Hayward CA)

2000 TPD 24' Auto Trailer w/options, White Vortech TP3, Triple Axel: \$14,000 Electric winch, tire rack, fuel jug rack, tool chest w/tools, compressor, generator, 2 popup tents, 2 heavy weight jacks, tables, ramps, microwave, 2 car covers, nitro, tank, two door wall cabinet, two upper cabinets, LED lights, two vents, spare tire/wheel & bracket, ladder, etc. Located in Portland, OR. Call or text Addie: 831-227-4343



Home/Shop for Sale

Beautiful 1.25 acre property with 2,320 sq. ft. craftsman style home and 1200 sq. ft. race shop with a 600 sq. ft. office/hobby room above for sale in the foothills of the Gold Country, in Pine Grove, CA. Shop is wired for 200 amps single phase, which has been plenty to run a Miller TIG machine, Bridgeport mill and lathe for years. Also a 12x20 single car garage in the back of the property for your kayaks or extra race gear. Wrap around driveway and plenty of extra space to park your RV or tow vehicles. Run your race car business (like I have for over 20 years) from home instead of paying rent!

Just over two hours to Sonoma Raceway and Thunderhill, 3.5 Hours to Laguna Seca, and during the off season, 45 minutes away from Silver Lake for camping, fishing and hiking, one hour from the Kirkwood Ski Resort and 1.5 hours South Lake Tahoel Mike Edick mte@volcano.net 209-256-5590 Link to ad: PM me for any questions. https://www.redfin.com/CA/Pine-Grove.../

TOOLS/ EQUIPMENT /MISC FOR SALE

FF spec rain tires, purchased 2017 and run one session. Remarkably they are still softer than new dry tires. Price is \$0 but you have to pick them up or ship them. Mike Bernstein (510) 701-9292 cell

Formula car parts: Single element aluminum rear wing, 42.5" x 23" as seen on 1972 F5000 cars. \$100

new SPD mild steel 4 into 1 merge collector, 2" to 2.5" \$200

4 Revolution 3 piece modular race wheels for Ralt RT-1 supervee, 8"/10", centerlock, peg drive 4 on 3.5" \$600/set

New Hyperco 2.5" ID, 8", 275# chassis springs \$80/pair

Motive Products pressure bleeder \$25 Cosworth BDA ignition wire set, 3 new caps, 2 rotors, Howards ignition crankfire pulley and pickup, 2 Billet BDA distributor bodies and parts. \$100/all • John 916 454 1115

BUSINESS OPPORTUNITIES

home/45628304

Business Opportunity: Locate your business at Thunderhill Park as part of the new "HUB" Center at the raceway. Office space, showroom, conference rooms and more available for the right business partner. Ideally located in the center of over 700 days of activity that can feed your business. \$1.00 per square foot first year offer. Move in now. Call for more details but do not wait. This is a once in a life-time offer to locate your business in the best possible venue for expanded sales and growth. Contact:

David Vodden 530-934-5588 Ext 101 or e-mail dvodden@thunderhill.com

THE GARAGE

GET ON THE TRACK

TRACK DAYS AND SKID PAD DAYS AVAILABLE: You can rent Thunderhill Park's 3-mile, 5-mile and 2-mile track for a pittance on most weekdays throughout the race season. WE can make your day a turn-key operation where all you do is secure your friends and customers and have fun. Call 530-934-5588 Ext. 101 and get started in the fun and profitable business of putting on your very own track days.



Need space for car test and tune? Rent a Skid Pad at Thunderhill: The skid pads at Thunderhill are available for Vehicle Development, Drifting, Car Control, Autocross and more! Just tell us your idea, and we'll help you make it happen! Small Pad Rental Fees: (size 540 x 310 feet) Weekend day; weekday 1-20 cars = \$1500; \$1000 Big Pad Rental Fees: (size 662 x 363 feet)

Weekend day; weekday Small skid pad - 1-5 cars \$1000; each additional car \$150

Big skid pad - 1-10 cars \$1500; 10+ cars \$3500

Rates include insurance.



SERVICES

FOOD SERVICE AT THE TRACK FOR YOU!: Look smart and save money and time by having the team at Thunderhill Park provide your race team and group with hot food, cooked to order, drinks and snacks throughout your weekend. It is easy, inexpensive when compared to the time and waste involved in transporting your food stock to the track, and everyone will be impressed. Call Jim Thompson and arrange to have his excellent certified food handlers prepare and serve your weekend needs for food and drink. Jim can be reached on: 530-934-5588 Ext-112 0r by cell @ 530-519-2201.

Haag Performance of Sacramento, a leading West Coast Spec Miata engine and drive train builder, has a limited number of spots available for racers needing storage, engine and drive train services, race prep, transportation and/or track support.

Contact Mike@haagperformance.com or call (925) 783-9409.

SPEC MIATA & SPEC E30: TFB Performance's winning alignment service has expanded to include race prep and "arrive and drive" trackside support for SCCA/NASA and HPDE/ track days. Rent clean, safe, front-running cars or bring your own. Run your first race or win a championship! Contact Tim Barber at 415.205.2222 or tim@tfbperformance.com.

SHOP/STORAGE SPACE

Trailer/RV storage at Thunderhill Park in Willows

RACE CAR RENTALS



"What are your plans for 2023? Miata Race Car Rentals. Contact Doug at 916-960-9779 dalvisgt@gmail.com or lan at 805-305-0452 iancook@sbcglobal.net

Spec Miata SM, ITA, ITX Edgar Lau 669-216-2668 Morgan Hill www.argmotorsports.com info.argmotorsports@gmail.com

Miatas for Rent Lilbit Racing Jim Hull Lilbit Racing61@gmail.com

Mazda Miata Rentals Good Times Racing- Ron Carroll and Donna Gilio. We have front running, winning Miata's for rent for all SCCA and Nasa events, SMT SM ITA ITX PTE.

Arrive and drive with full support, coaching also available

Contact Ron 530-210-3848 recmotorsports@gmail.com or Donna 775-781 -3385 racecarbetty5@gmail.com



Race car Rentals that are competative and reliable. Everything from preparation to transportation is handled by professionals. From Driver's School to your first pro race, we can help you achieve your goals. Learn to race and have fun then leave the race car responsibilities to us. Rentals in Improved Touring and Formula Ford cars and trackside support for Formula Atlantic, Formula Ford and Improved Touring Cars. Racing Services

11771 Foothill Rd. P.O. Box 350, Sunol, CA 94586 925-890-3555



A+ Racing Spec Miata Rental, Service and Support. We have over a dozen Spec Miatas to suit your needs. All of our cars are designed to be Safe, Fast, and Reliable. We race what we rent so you know all of our cars are ready to win. Beginner rates start at \$550 a day and Racer rates start at \$700 a day. Discounts for multiple days and multiple cars. Includes, Track Support, Competition Tires and Fuel. See us at www. aracing.org Contact Al Angulo at 530 277 6311 or alangulo530@gmail.com

Auto Spa Racing Service - Established in 1991, celebrating 30 years, still located at Sears Point / Sonoma Raceway, continues to provide our customers with full service race car fabrication, restoration and trackside support . We have always strived to maintain the highest level of support to all our customer's needs. Don't hesitate to inquire regarding a full alignment, transaxle service or any fabrication project you might have . We can now offer race car storage , long or short term. Call Steve 707 938-8727, auto-spa.com



SPECRACER RENTALS & SUPPORT: AccelRaceTek has fast cars for rent and offers great arrive and drive trackside support. Rental cars are well maintained and have the latest upgrades. Trackside support includes more than just getting your car to the track, we will help you get faster. Our attention to detail and experience will give you a competitive advantage. Our rigorous service and preparation results in reliable cars, we don't have any DNF's due to poor maintenance. AccelRaceTek is now the SFR CSR and can support any SpecRacer driver with parts and support at the track. www. accelracetek.com. Bruce Richardson @ (408) 499-7266 or

brichardson@accelracetek.com

TRACKSIDE SERVICE: Bulldog Motorsports offers Formula Enterprise full trackside support. Join in on the fun of one of the most affordable/fastest classes in SCCA. The Spec Class with class. Bulldog Motorsports is the place for full CSR support. Call Jason at (209) 892-5747.



SPEC RACER FORDS: Available for nationals, regionals, schools & test days. Well equipped with data acquisition, video, and radios. Enthusiastic crew to help a beginner get started in SCCA racing or setup a car to a more experienced driver's specifications. Dave Harriman (408) 507-1531 dave@specracer.com

JOBS

PAID FLAGGING Opportunities-Daily and weekends, year round. Some benefits and more. Contact Schuyler 530-934-5588 x103.

ATTENTION

"Book 2022 TRACK DAYS AT THUNDERHILL PARK NOW. Call 530-934-5588 Ext 103 to get first choice of the best dates.

Tired of staying at home, worried about social distancing? Volunteer with the SCCA. Plenty of fun things to do while maintaining your social distance! Contact Lynne Huntting for details presssnoop@aol.com

Dedicated to Saving Young Lives

Friends of Thunderhill Foundation is a 501 C-3 charitable/tax-deductible foundation whose mission is to invest in teen driving safety, improved automotive safety, industry education and community outreach primarily through presenting Teen Car Control Clinics that give students real-world, hands-on experience behind the wheel of their own cars. As a motorsports enthusiast, if you engage in making charitable donations to nonprofit programs that matter to you, what better program to support than Friends of Thunderhill, dedicated to improving young driver safety. The Foundation's only expenditures have been for the Teen Car Control Clinics.


You can easily make a donation to Thunderhill Properties Foundation by mailing a check to PO Box 966, Willows, CA. 95988; or going to the donation website: https://www.friendsofthunderhill.org/take-action Donations can be in any amount; \$129 funds one scholarship.

Are you good with Numbers? Car numbers to be exact? Work in the Air Conditioned room in Timing and Scoring. Be the first to know who is on the pole, who won the photo finish, who set the track record. Timing and Scoring has a chair with your name on it. Contact Lynne Huntting presssnoop@aol.com

WANTED

If you have read this far, you are eligible for a Pace Car ride. Present yourself to Race Admin and sign up for The Dance Card

Hartzel Automotive




Spec-Miata

Components Service Preparation Coaching

Hartzel Automotive is the first and last word in Miata performance for racing and the street. Barry Hartzel has set a standard of excellence in Spec-Miata Racing that is unmatched. Call 831-394-6002 or email barry@hartzelautomotive.com to find out how years of experience and uncompromising quality equal victory on the track.

510 California Avenue | Sand City, CA 93955 | 831.394.6002 | www.hartzelautomotive.com



Advertise Here!

Call or email for information 209-403-2452 sfrwheel@gmail.com



Finally affordable Digital Racing Radios!



5watt Digital System ONLY \$999

With digital there is never any static issue! You have full Communications at all times! www.sampsonracing.com



MiataRental.com





- LESHER MOTORSPORTS

RENT A RACE CAR!

SCCA, NASA, Corporate / Private Events or Track Days.

Arrive and Drive, Track Support, Indoor Storage, Coaching, Fabrication, Builds & Repairs, Parts & Upgrades

> Office: (831) 240-5347 Fax: (831) 422-0500 LesherMotorSports.com MiataRental.com

Info@LesherMotorSports.com





























Roger Kraus Racing - www.rogerkrausracing.com 2896 Grove Way, Castro Valley Ca.

1-510-582-5031 or 1-800-510-7223

Racing tires for SCCA, Vintage, Club Racing, Auto Crossing, Hill Climbing. **Servicing Races since 1972-2022, 50 Years in Business**



